## **COMMISSION OF FINE ARTS CONCEPTUAL REVIEW**

#### **PROJECT DATA**

**BUILDING ADDRESS:** 2723 Q ST NW

WASHINGTON, DC 20007

BUILDING OWNER:

Russell Katz 2723 Q ST NW

WASHINGTON, DC 20007

ZONE: R-19 LOT: 0002 SQUARE: 1285

CONSTRUCTION TYPE: III-B

USE GROUP: RESIDENTIAL

3 + CELLAR NUMBER OF STORIES:

NO FIRE ALARM:

FIRE SPRINKLER: NO

SCOPE OF WORK: NEW STEEL FRAME WITH REMOVABLE DRAPED CANVAS

OVER EXISTING TERRACE LOCATED AT THE

FRONT OF DWELLING

LOT SF: 9,760 SF

**EXISTING BUILDING** 

2,393 SF FOOTPRINT:

PROPOSED BUILDING FOOTPRINT:

2,393 SF

FLOOR AREA RATIO:

EXISTING: 0.63 PROPOSED: 0.63

LOT OCCUPANCY: ALLOWABLE: 40% EXISTING: 24.5% PROPOSED: 24.5%

#### **DRAWING LIST**

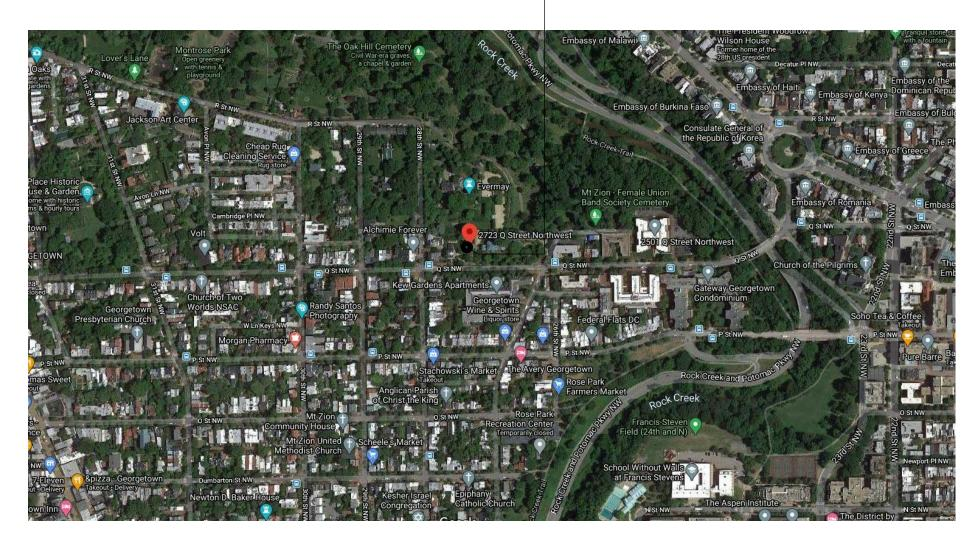
#### **ARCHITECTURAL**

A01 PROJECT INFO & LOCATION MAP

A02 SITE PLAN

A03 **EXISTING SITE PHOTOS** A04 **ENLARGED PLANS - OPT 4** A05 FRONT ELEVATION - OPT 4 A06 SIDE ELEVATIONS - OPT 4 A07 SECTION & DETAILS - OPT 4

#### **LOCATION MAP**





**2723 Q PORCH** 

2723 Q ST NW, WASHINGTON, DC 20007

**PROJECT INFO & LOCATION MAP** 

A01

926 N ST NW REAR, WASHINGTON, DC 20001 T: 202.223.7059 www.gronningarchitects.com

12/9/2020 4:47:08 PM

### **SITE PLAN LEGEND**

— — — PROPERTY LINE

LIMIT OF DISTURBANCE

TOPOGRAPHIC CONTOUR

BUILDING OUTLINE

- - - - SILT FENCE FOR SEDIMENT CONTROL PER

DCRA GUIDELINES

#### **GRAPHIC SYMBOLS**

NORTH SYMBOL



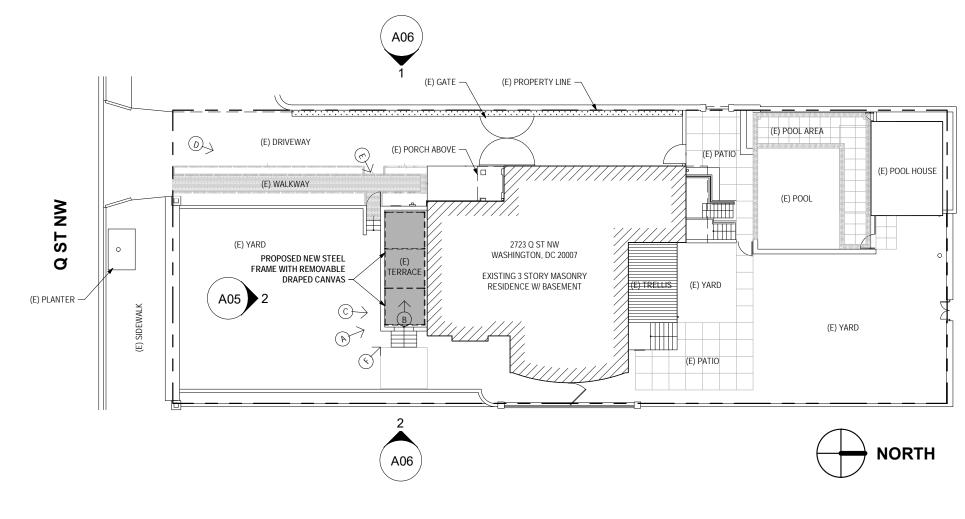
SECTION MARK



ELEVATION MARK



PHOTO TAG



1 SITE PLAN

SCALE 1" = 20'-0"



**2723 Q PORCH** 

2723 Q ST NW, WASHINGTON, DC 20007


SITE PLAN

A02


926 N ST NW REAR, WASHINGTON, DC 20001 T: 202.223.7059 www.gronningarchitects.com











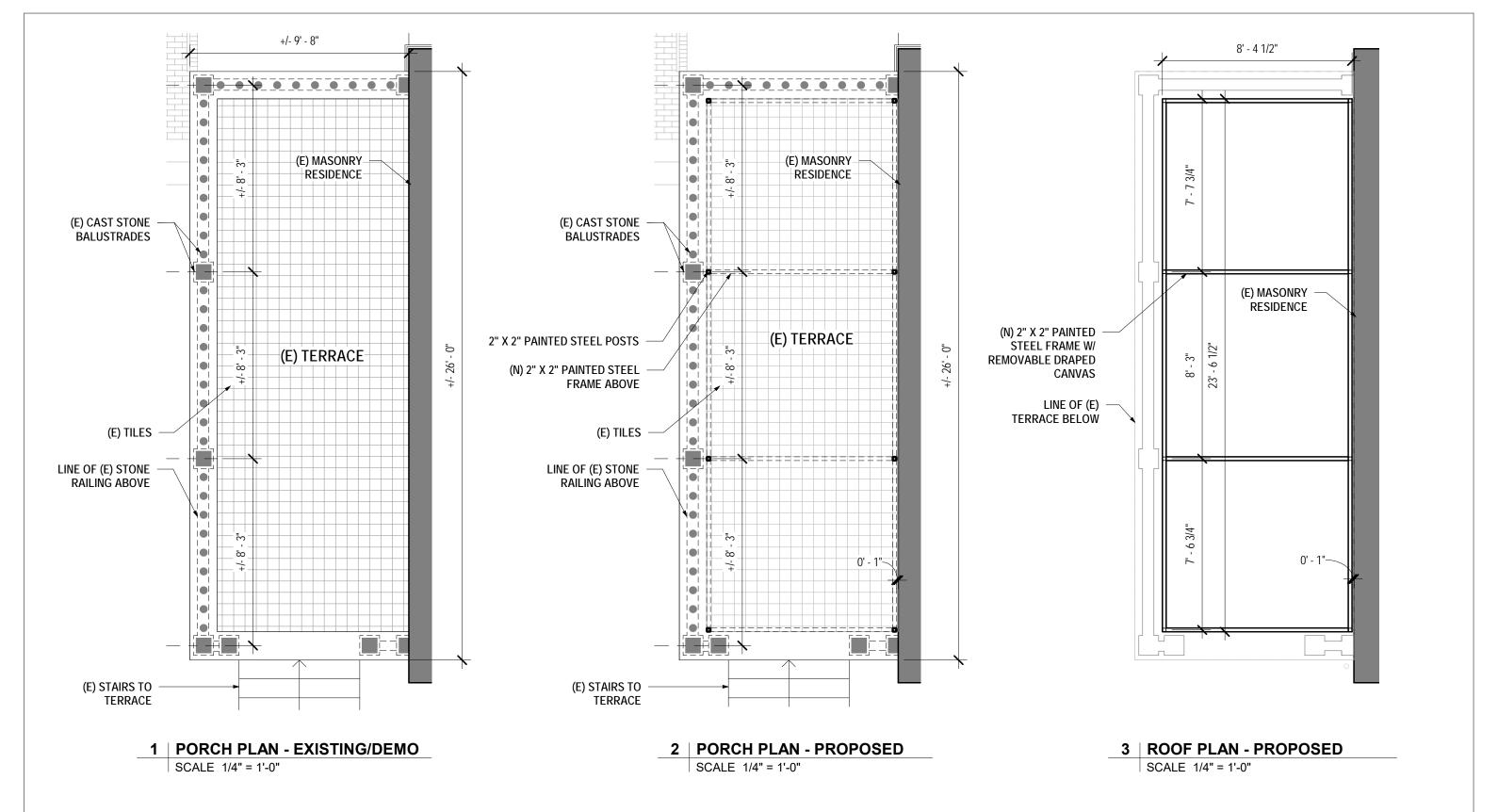
D

GRONNING architects

**2723 Q PORCH** 

2723 Q ST NW, WASHINGTON, DC 20007

**EXISTING SITE PHOTOS** 



GRONNING architects

**2723 Q PORCH** 

2723 Q ST NW, WASHINGTON, DC 20007

ENLARGED PLANS - OPT 4

A04

926 N ST NW REAR, WASHINGTON, DC 20001 T: 202.223.7059 www.gronningarchitects.com

12/9/2020 4:47:42 PM





1 | FRONT ELEVATION - EXISTING

SCALE 1/8" = 1'-0"

2 | FRONT ELEVATION - PROPOSED

A02 SCALE 1/8" = 1'-0"



**2723 Q PORCH** 

2723 Q ST NW, WASHINGTON, DC 20007

FRONT ELEVATION - OPT 4

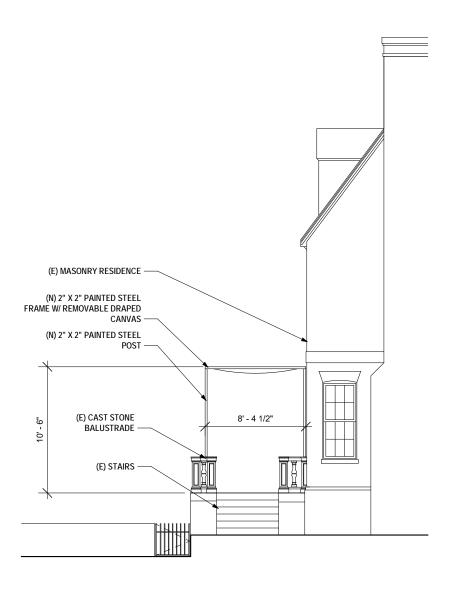
A05

926 N ST NW REAR, WASHINGTON, DC 20001 T: 202.223.7059 www.gronningarchitects.com



1 | SIDE ELEVATION -1

A02 SCALE 1/8" = 1'-0"



2 | SIDE ELEVATION - 2

A02 SCALE 1/8" = 1'-0"



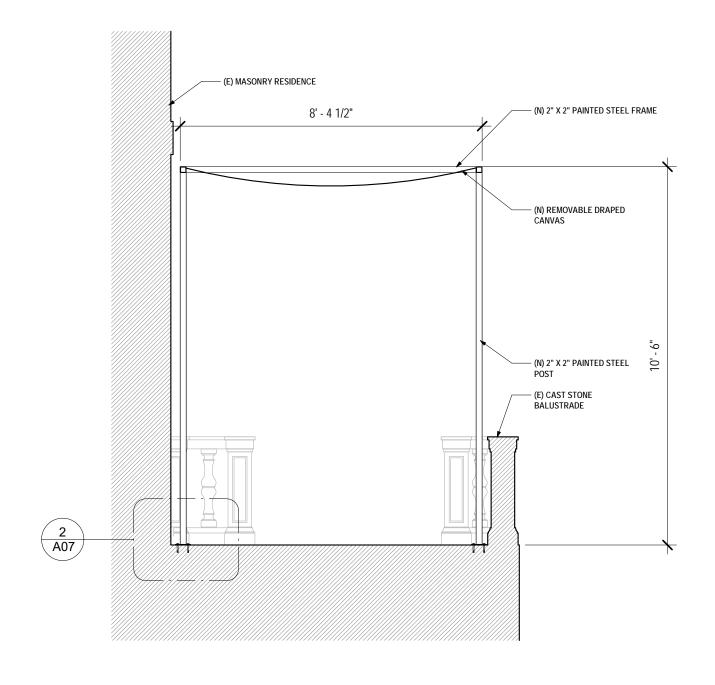
**2723 Q PORCH** 

2723 Q ST NW, WASHINGTON, DC 20007

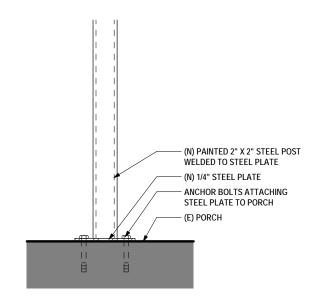
SIDE ELEVATIONS - OPT 4

A06

926 N ST NW REAR, WASHINGTON, DC 20001 T: 202.223.7059 www.gronningarchitects.com



1 | SECTION | SCALE 3/8" = 1'-0"



2 POST CONNECTION DETAIL

A07 SCALE 1 1/2" = 1'-0"

GRONNING architects

# **2723 Q PORCH**

2723 Q ST NW, WASHINGTON, DC 20007

SECTION & DETAILS - OPT 4

A07

926 N ST NW REAR, WASHINGTON, DC 20001 T: 202.223.7059 www.gronningarchitects.com

12/9/2020 4:47:45 PM