DC PUBLIC LIBRARY SOUTHEAST NEIGHBORHOOD LIBRARY CFA FINAL SUBMISSION



02 NOVEMBER 2023

1.1 PROJECT OVERVIEW

Southeast Neighborhood Library is an existing District of Columbia Public Library (DCPL) branch located at 403 7th Street SE in the Capitol Hill neighborhood. It occupies a triangular site bounded by 7th Street to the east, D Street to the north and South Carolina Avenue to the south. The existing 8,500 square foot building sits on a berm above the adjacent streets with the original public entry on 7th Street. The original topography around the library allowed the main public floor to be elevated above the adjacent sidewalks. It is surrounded largely by townhouse residences, with some retail and multi-family residential uses to the north and east. The Eastern Market Metro Station and plaza are directly across 7th Street.

The building has served the Capitol Hill community for nearly 100 years. Given the Library's age, however, it is in need of significant modernization and expansion to support growing community needs -- meeting spaces, public computer stations, study lounges, community amenities, and programming space for children and youth. The project proposes to fully modernize and rehabilitate the Library, including a below grade expansion and an addition.

1.2 PROJECT HISTORY

Southeast Neighborhood Library was constructed in 1922. Designed by renowned library architect Edward L. Tilton, it was funded by American industrialist and philanthropist Andrew Carnegie. It is one of 1,657 public libraries buildings in the United States funded by Carnegie. It was part of an expansion of Washington D.C.'s library system in the early 20th century due to Carnegie's philanthropy. The Library was the third of four libraries built during this period (Central Library, 1903; Takoma Park Branch, 1911; Southeast Branch, 1922; and Mt. Pleasant Branch, 1925). In March of 2021 the District of Columbia Historic Preservation Board (HPRB) designated the Library as a historic landmark.

The building has undergone a number of interior renovations over the years, primarily in the basement. With the exception of some new doorways at the north perimeter that provide basement level access, the building facade is mostly intact and still reflects the original 1922 construction.

1.3 PROJECT GOALS

The project is designed to modernize and expand the current library facility, addressing the goals of the the Library, DCPL and the community at large. The goals are as follows:

- Expand the Library from 8,500 SF to over 19,900 SF
- Make quantitative and qualitative improvements
- Provide a universally accessible public entry
- Preserve and rehabilitate the historic landmark
- Restore and re-interpret the historic site
- Replace all building systems

1.4 PROPOSED DESIGN

The proposed design of the Southeast Neighborhood Library will include both a below grade expansion and a rear addition. The increased space will allow for new meeting and conference rooms, additional community computing and collections, more seating and expanded space for children's programs and early learning environments.

While DCPL's standard prototypical space program for branches translates to be at least 21,300 square feet, the proposed design for Southeast Library expands the facility to approximately 19,924 square feet due to site constraints and its historic nature. The below grade expansion will involve lowering the existing Basement Floor to align with the South Carolina Ave sidewalk level and building an additional level below it, resulting in a below grade level (Lower Floor), a Ground Floor and an Upper Floor.

The proposed design also includes an addition on the west side of the Library. The addition will require cutting into, or interrupting the terraced berm to provide an accessible public entrance at ground level. The addition will house a new monumental public stair, elevator and building service core. On the Ground Level, a new entry vestibule will be provided.

The design of the addition transitions between the civic and public scale of the existing library building and the residential scale of the neighboring townhouses. The south facade of the addition on South Carolina Avenue includes a two story glass curtain wall set within a panelized wall system. The center glass wall section turns horizontally at the roof to become a skylight above the public stair and service core. Horizontal terra cotta baguettes are framed in the curtain wall and skylight systems to provide sun shading.

Users are able to access each floor of the main building from the stair tower. There are service point desks near the entry at each floor to welcome patrons. The layout of the plans allow clear views from the service points to the numerous seating, meeting and collections areas. Floor openings in the center of the Library at the Upper and Ground Floors allow daylight to filter down from the new skylight in the existing main roof.

In addition, a new skylight is designed in the landscaped berm along the southern face of the original library that provides natural light for the children's collections and programs spaces at the Lower Floor, creating a warm environment for children's activities. The south wall that defines that space feature wood wall panels that fold onto a portion of roof; they reveal small nooks to support engaging and active learning.



3.1 - SITE CONTEXT PLAN





21	ELECTRICAL ROOM

STAFF OFFICE

- ELEVATED MECHANICAL PLATFORM 22
- 23 JANITOR'S CLOSET
- 24 I.T. CLOSET

- STAFF ENTRY/EMERGENCY EXIT 14

EXIT STAIR

LOBBY

PUBLIC STAIR

15

16

17

18

19

20

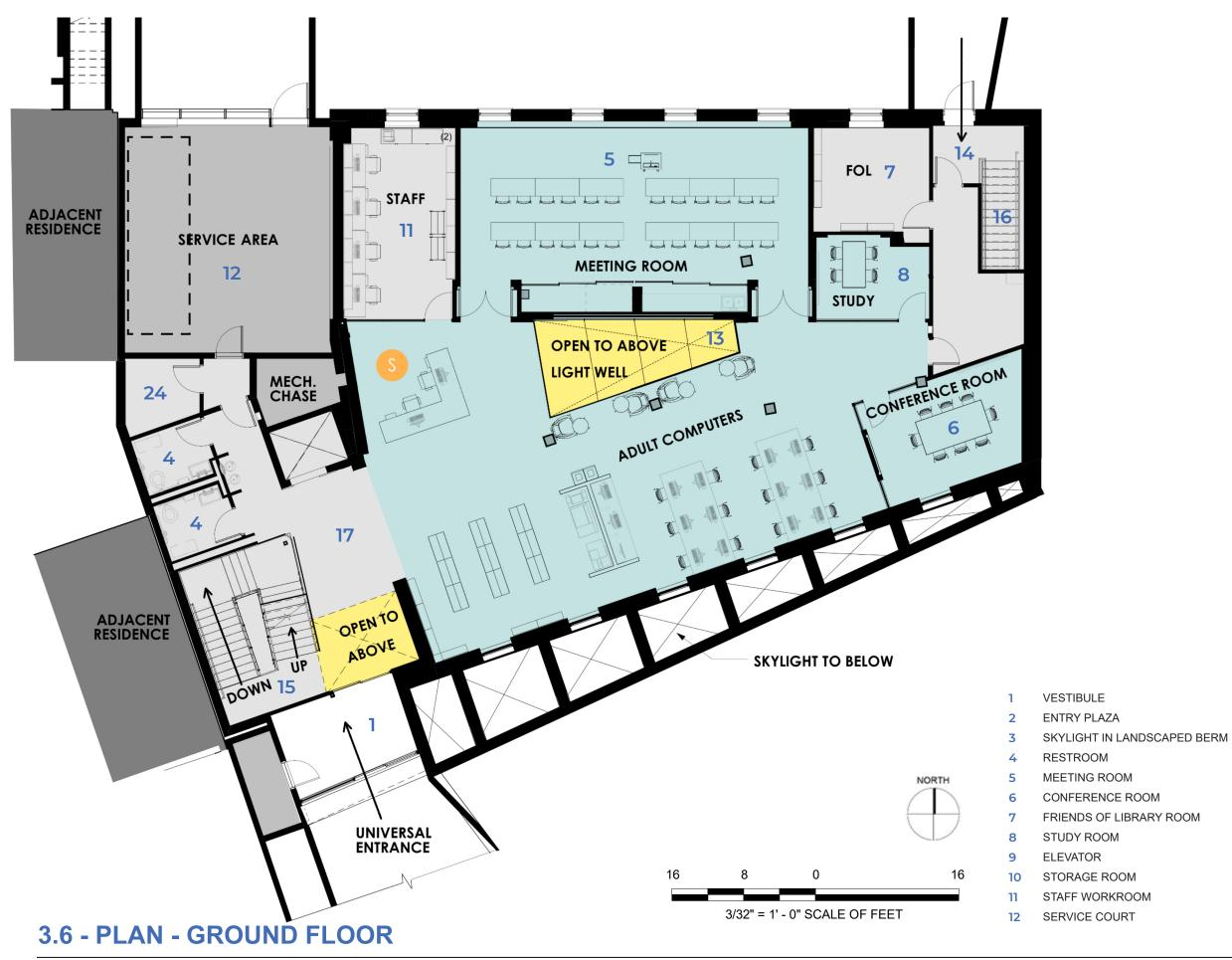
- 13
- FLOOR OPENING

MECHANICAL ROOM

STAFF BREAKROOM

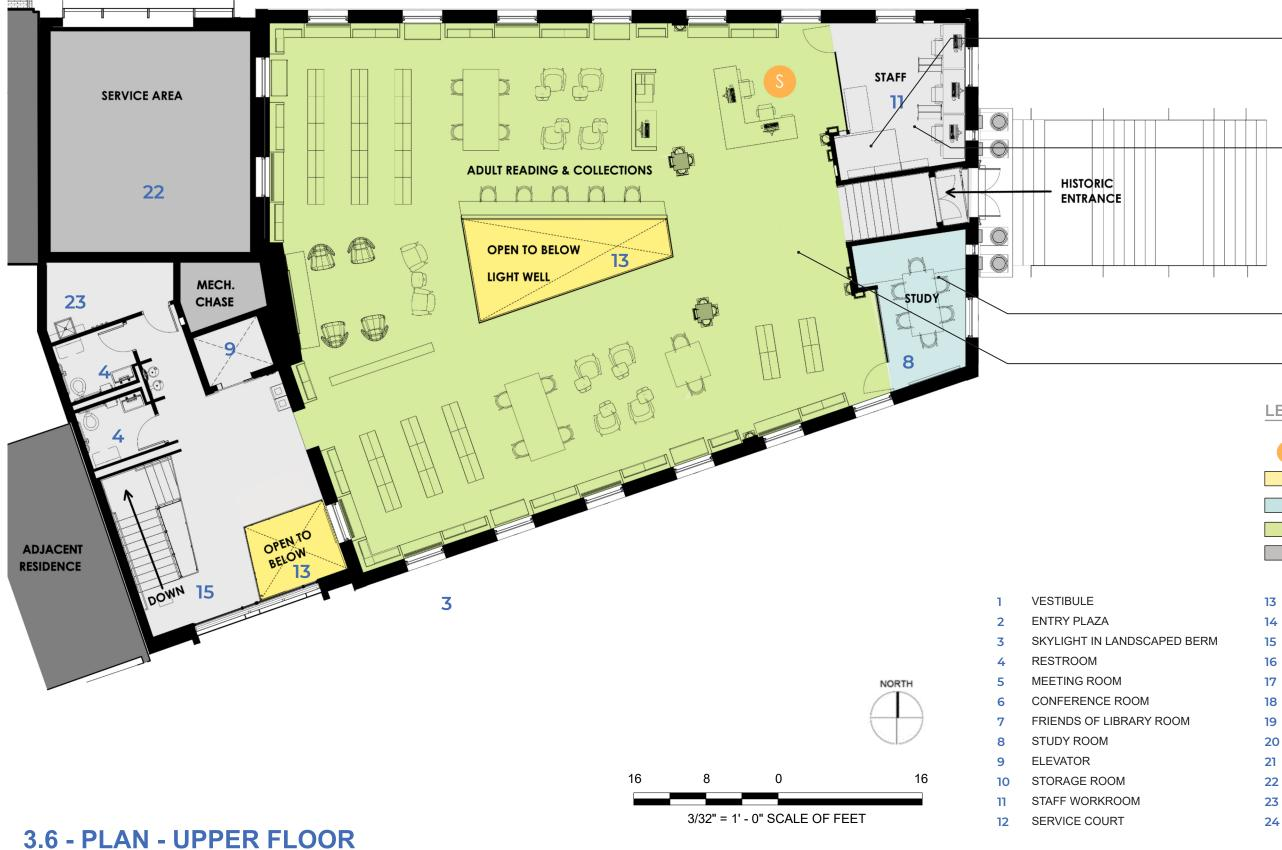
- LIBRARY/BUILDING SUPPORT
- ADULT PROGRAM
- COMMUNITY PROGRAM
- CHILDREN'S PROGRAM

SERVICE DESK



- 24 I.T. CLOSET
- 23 JANITOR'S CLOSET
- ELEVATED MECHANICAL PLATFORM 22
- 21 ELECTRICAL ROOM
- 20 STAFF BREAKROOM
- 19 STAFF OFFICE
- 18 MECHANICAL ROOM
- 17 LOBBY
- 16 EXIT STAIR
- 15 PUBLIC STAIR
- 14 STAFF ENTRY/EMERGENCY EXIT
- 13 FLOOR OPENING

S	SERVICE DESK
	CHILDREN'S PROGRAM
	COMMUNITY PROGRAM
	ADULT PROGRAM
	LIBRARY/BUILDING SUPPORT



NEW RETRACTABLE LADDER TO ACCESS MEZZANINE

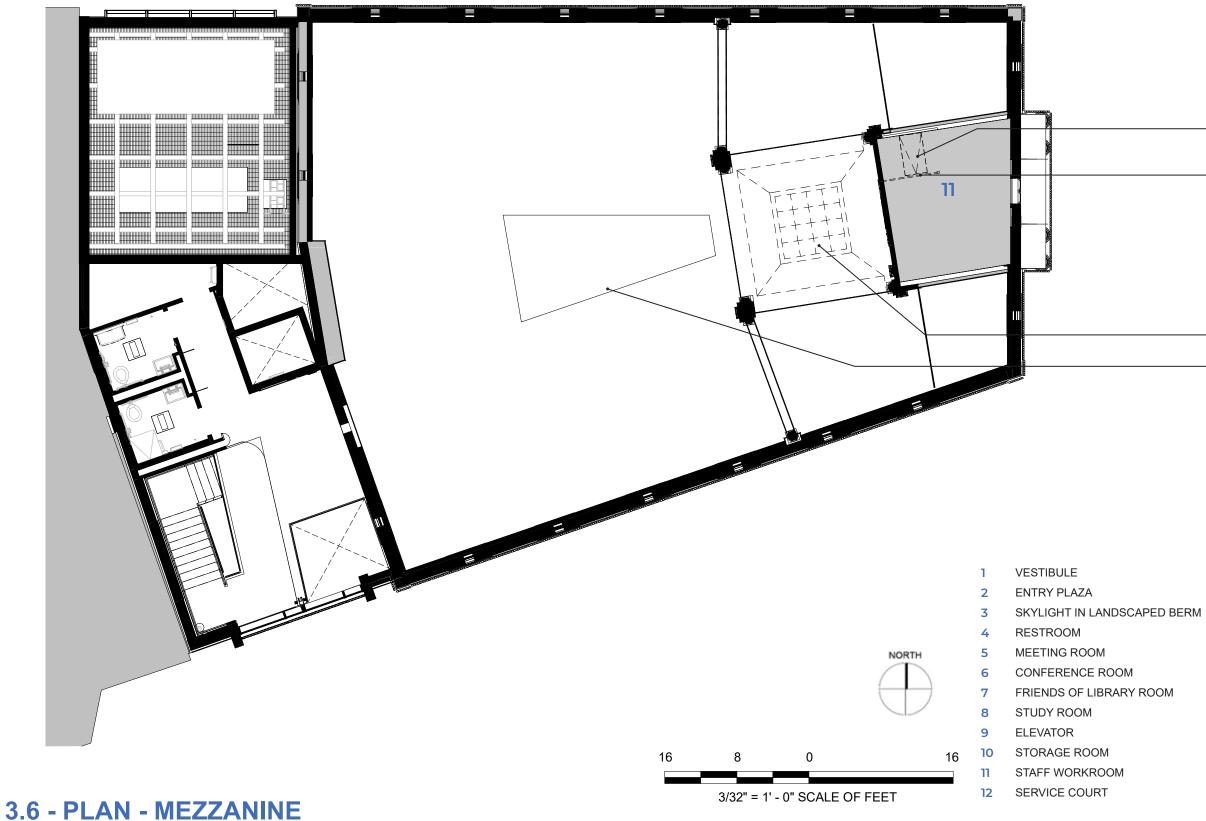
EXTENT OF MEZZANINE ABOVE

EXTENT OF MEZZANINE ABOVE

RESTORED LAYLIGHT ABOVE

S	SERVICE DESK
	CHILDREN'S PROGRAM
	COMMUNITY PROGRAM
	ADULT PROGRAM
	LIBRARY/BUILDING SUPPORT

	13	FLOOR OPENING
	14	STAFF ENTRY/EMERGENCY EXIT
D BERM	15	PUBLIC STAIR
	16	EXIT STAIR
	17	LOBBY
	18	MECHANICAL ROOM
ОМ	19	STAFF OFFICE
	20	STAFF BREAKROOM
	21	ELECTRICAL ROOM
	22	ELEVATED MECHANICAL PLATFORM
	23	JANITOR'S CLOSET
	24	I.T. CLOSET



23	JANITOR'S CLOSET
24	I.T. CLOSET

- ELEVATED MECHANICAL PLATFORM 22 27
- 21 ELECTRICAL ROOM
- 20 STAFF BREAKROOM
- 19 STAFF OFFICE
- 18 MECHANICAL ROOM
- 17 LOBBY
- 16 EXIT STAIR
- 15 PUBLIC STAIR

NEW RETRACTABLE

LADDER TO ACCESS

EXISTING RAILING TO BE REMOVED AND PRESERVED

RESTORED LAYLIGHT ABOVE

NEW SKYLIGHT WELL

LEGEND

MEZZANINE

CHILDREN'S PROGRAM COMMUNITY PROGRAM

LIBRARY/BUILDING SUPPORT


ADULT PROGRAM

- 14

13

STAFF ENTRY/EMERGENCY EXIT

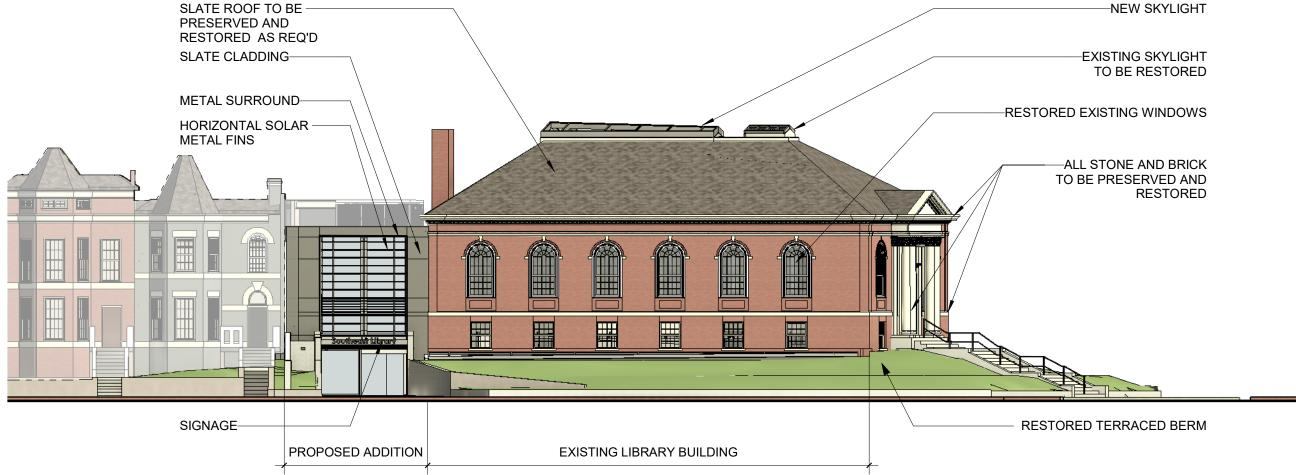
FLOOR OPENING



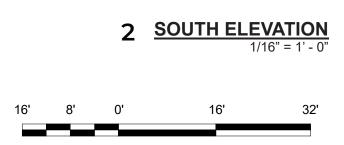
3.7 - ELEVATION - EAST



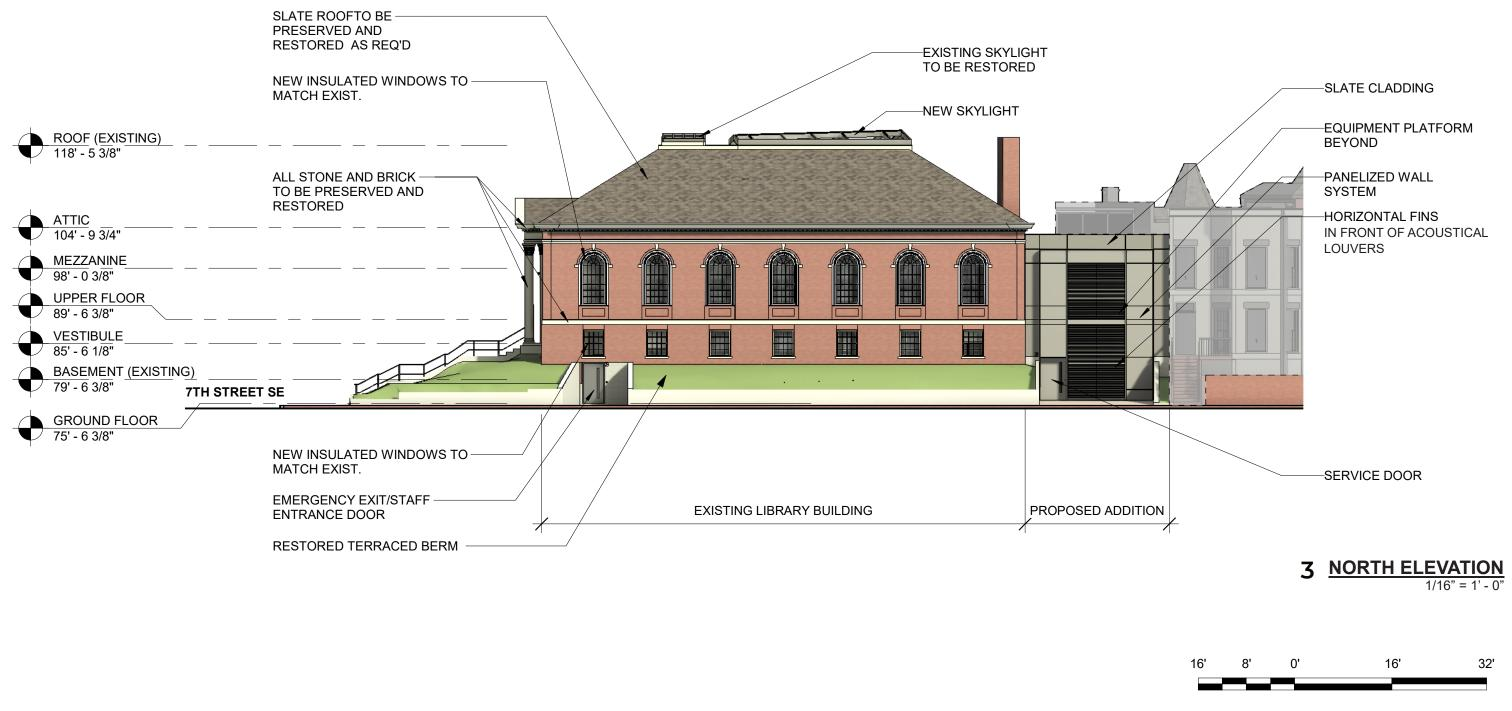




3.7 - ELEVATION - SOUTH



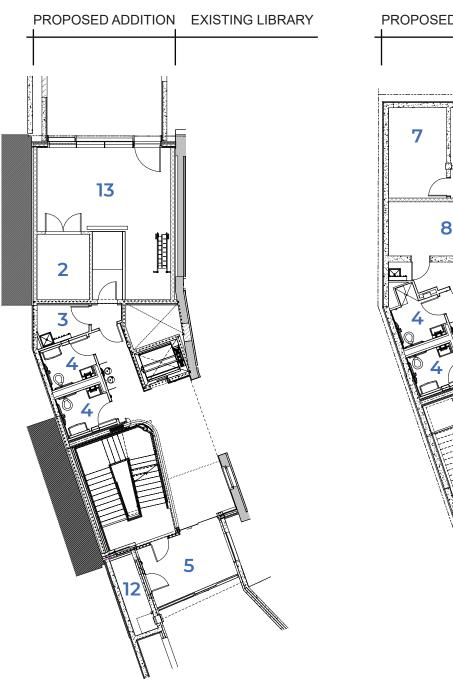
DISTRICT OF COLUMBIA PUBLIC LIBRARY



3.7 - ELEVATION - NORTH

DISTRICT OF COLUMBIA PUBLIC LIBRARY

3.8 - ENLARGED PLAN - ADDITION



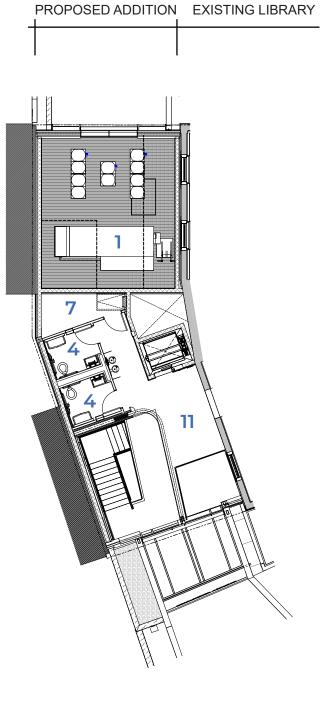
GROUND LEVEL 1/16" = 1' - 0"

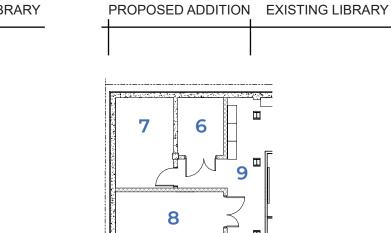


10

。且







- 1 MECHANICAL ROOM
- 2 TRASH ROOM
- 3 JANITOR
- 4 TOILET
- 5 VESTIBULE
- 6 EQUIPMENT
- 7 IDF
- 8 ELECTRICAL
- 9 STORAGE
- 10 CHILDREN'S AREA
- 11 LOBBY
- 12 BOOK DROP
- 13 SERVICE COURT



LEGEND

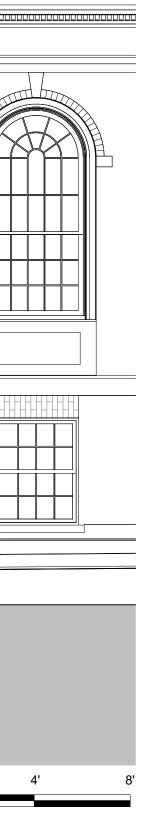
- 1 SLATE CLADDING
- 2 METAL SURROUND
- PARAPET 3
- CURTAIN WALL W/METAL SOLAR HORIZONTAL FINS 4
- LIBRARY SIGNAGE 5
- 6 GRANITE CLAD SITE WALLS

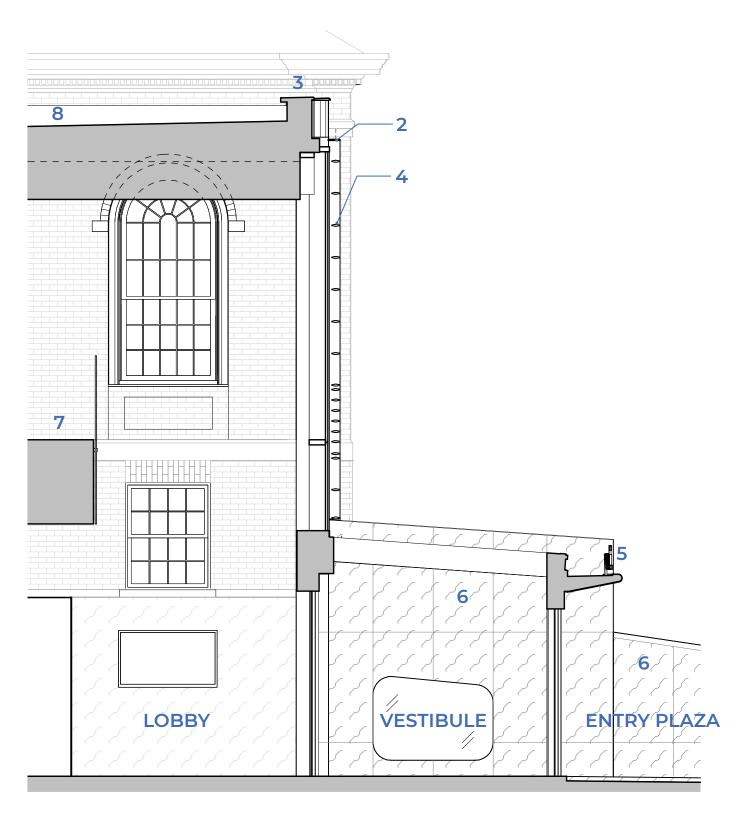
3 2 \neg H F 1 1 4 ЦЦ 5 Southeast Library 6 6 7

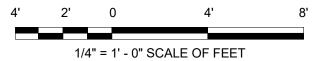
2' 0

1/4" = 1' - 0" SCALE OF FEET

3.8 - ENLARGED ELEVATION - SOUTH

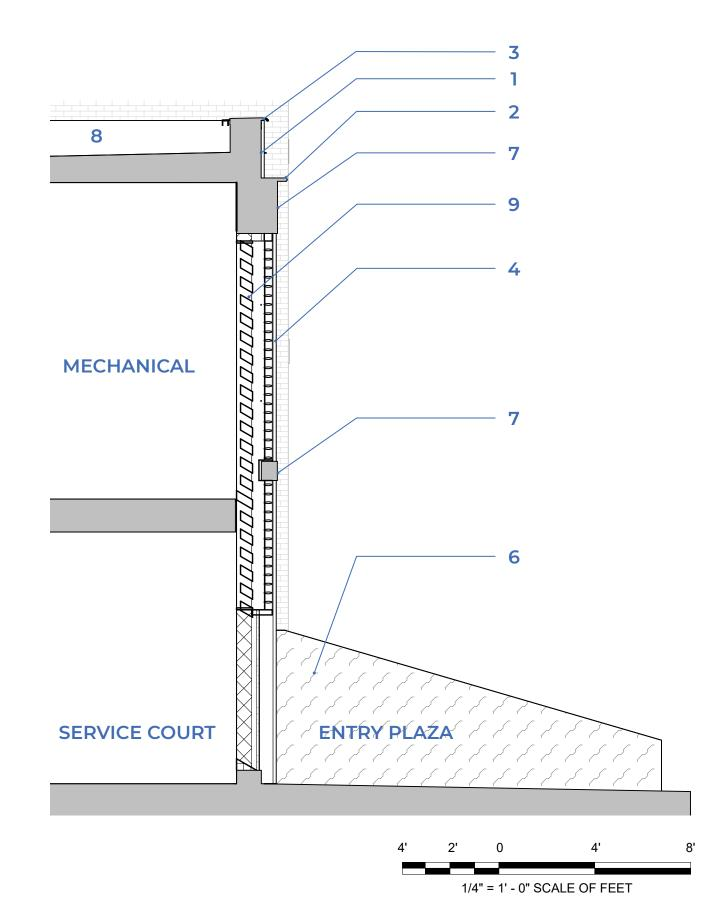






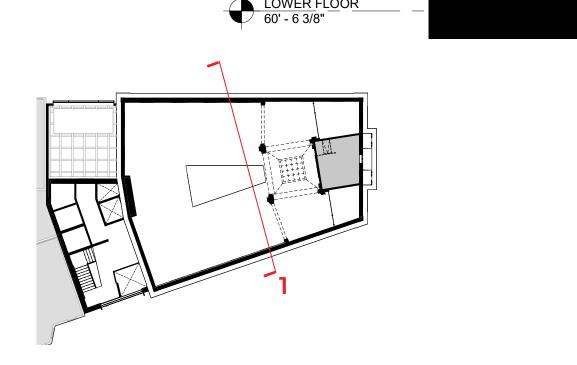
3.8 - ENLARGED SECTION - SOUTH

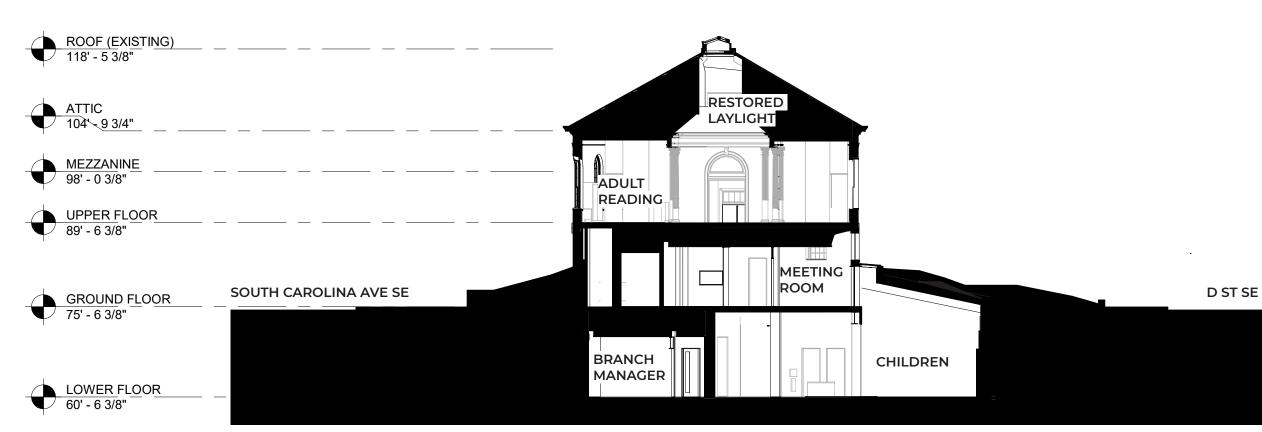
- 1 SLATE CLADDING
- 2 METAL SURROUND
- 3 PARAPET
- 4 CURTAIN WALL W/METAL SOLAR HORIZONTAL FINS
- 5 LIBRARY SIGNAGE
- 6 GRANITE CLAD SITE WALLS
- 7 SECOND FLOOR LANDING
- 8 GREEN ROOF





- 1 SLATE CLADDING
- 2 METAL SURROUND
- 3 PARAPET
- 4 METAL SOLAR HORIZONTAL FINS
- 5 SECURITY CAMERA
- 6 GRANITE CLAD SITE WALLS
- 7 FLUSH METAL PANELS IN METAL SURROUND
- 8 GREEN ROOF
- 9 ACOUSTICAL LOUVERS





3.9 - SECTIONS





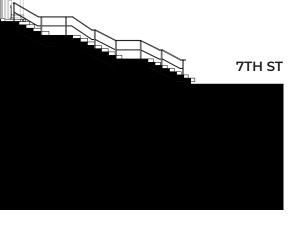
SKYLIGHT 118' - 9 3/8" 6 6 6 6 NEW LIGHT WELL LAY LIGHT ATTIC 104' - 9 3/4" MEZZANINE ADDITION ROOF 101' - 6 1/16" MEZZANINE 98' - 0 3/8" UPPER FLOOR 89' - 6 3/8" TOILET ELEV. COMMUNITY TOILET SHAFT GROUND FLOOR 75' - 6 3/8" -CHILDREN'S-STAIR LOWER FLOOR **V** 60' - 6 3/8"

2 BUILDING SECTION - LONGITUDINAL (EAST - WEST)

3.9 - SECTIONS

1/16" = 1' - 0"







3.10 - RENDERINGS - SECTIONAL PERSPECTIVE

SOUTHEAST NEIGHBORHOOD LIBRARY



3.10 - RENDERING - VIEW OF SOUTH ENTRY



3.10 - RENDERING - VIEW OF SOUTH ENTRY (NIGHT)

SOUTHEAST NEIGHBORHOOD LIBRARY



3.10- RENDERING - VIEW OF SOUTH ENTRY




3.10 - RENDERING - VIEW OF SOUTH ENTRY FROM SOUTH CAROLINA AVE SE

SOUTHEAST NEIGHBORHOOD LIBRARY



3.10 - RENDERING - VIEW OF SOUTH ENTRY FROM 7TH ST SE

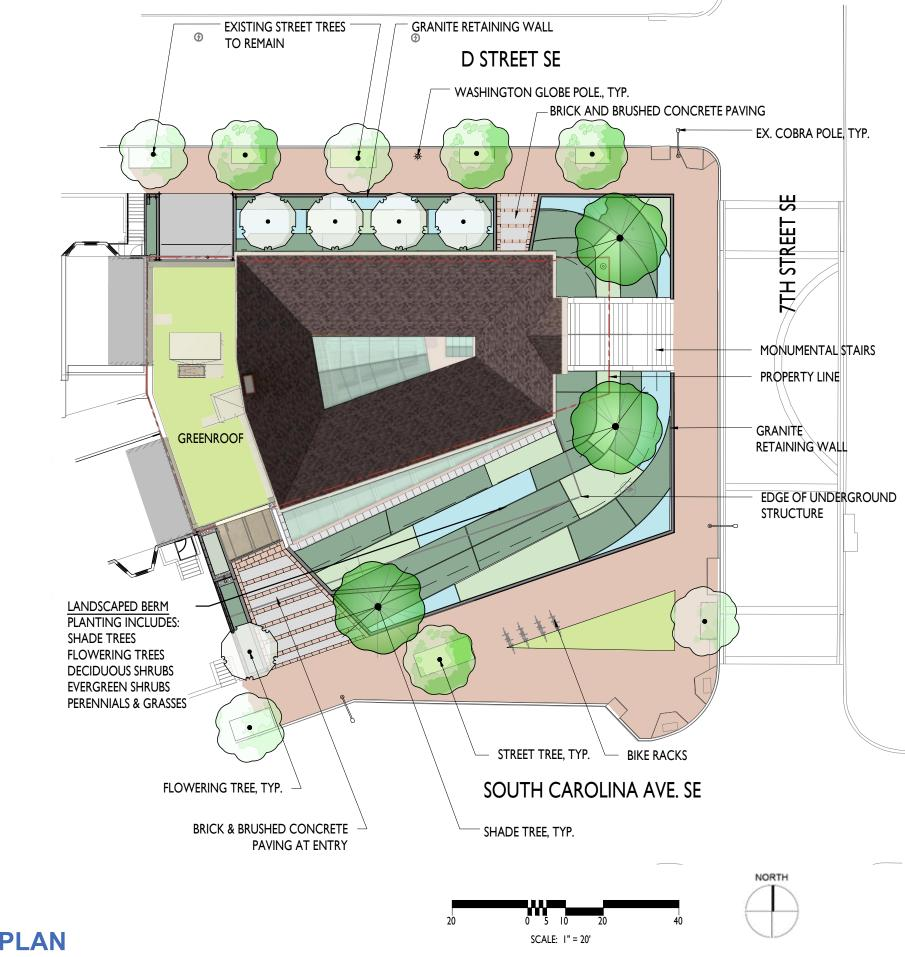
SOUTHEAST NEIGHBORHOOD LIBRARY



3.11 - MATERIALS PALETTE

- **1** Solar Horizontal Metal Fins
- 2 Slate Cladding
- **3** Clear Insulated Glass
- 4 Existing Red Brick
- **5** Speckeled Granite
- 6 Concrete Paving



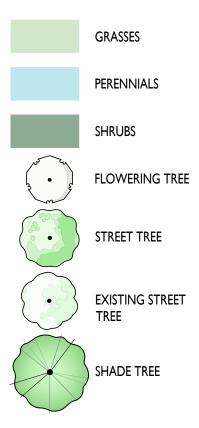


SOUTHEAST NEIGHBORHOOD LIBRARY

3.12 - LANDSCAPE PLAN

PLANTING STATISTICS 100% NATIVE & ADAPTIVE PLANTINGS 32% EVERGREEN PLANTS 68% DECIDUOUS PLANTS 6270 SQFT OF PLANTING MEETS UFD 40% CANOPY COVERAGE REQUIREMENTS

PLANTING KEY



JORDAN HONEYMAN LANDSCAPE ARCHITECTURE, LLC

DC SE NEIGHBORHOOD LIBRARY PLANT/TREE IMAGES





Astilbe chinensis pumila



Heuchera villosa 'Autumn Bride'





Echinacea purpurea 'White Swan'



Amsonia hubrichtii

Pycnanthemum muticum

SOUTHEAST NEIGHBORHOOD LIBRARY







3.12 - PLANT PALETTE

Amsonia x 'Blue Ice'