4660 BROAD BRANCH ROAD, WASHINGTON, DC 20008

OWENRS: JESSIE & SOFIA CALDWELL
EXISTING: SINGLE FAMILY RESIDENCE
PROPOSED: SINGLE FAMILY RESIDENCE
SCOPE OF WORK: EXTENSIVE INTERIOR
REMODEL & ADDITION

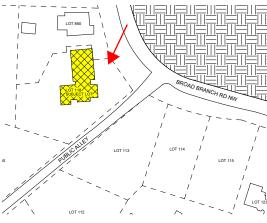
01 3D IMAGE OF FRONT FACADE **VICINITY PLAN** 02 SITE PHOTOS 03 - 07 SITE PLAN - EXISTING 80 SITE PLAN - PROPOSED 09 PLAN COMPARISION 10 - 11 **ELEVATION COMPARISONS** 12 - 13 **ELEVATIONS - PROPOSED** 14 - 17 **FINISH MATERIALS** 18 **SECTIONS - PROPOSED** 19 - 22 23 - 32 **3D IMAGES DEMOLITION PLANS** 33 - 35 FLOOR PLANS - PROPOSED 36 - 39 **ROOF PLAN** 40

EUSTILUS architecture

2800 N.ROSSER ST. ALEXANDRIA, VA 22311

202.569.9620 WWW.EUSTILUS.COM ETERAN@EUSTILUS.COM





VIEW FROM BROAD BRANCH RD NW

01

4660 BROAD BRANCH ROAD, WASHINGTON, DC 20008



4660 BROAD BRANCH ROAD, WASHINGTON, DC 20008

VICINITY PLAN



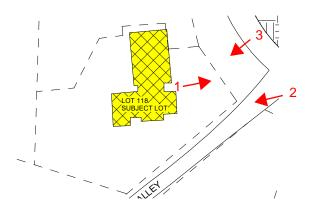
1. VIEW FROM THE FRONT PORCH.



2. VIEW FROM THE ALLEY.



3. VIEW FROM ACROSS BROAD BRANCH RD NW.





1. VIEW FROM THE DRIVEWAY.



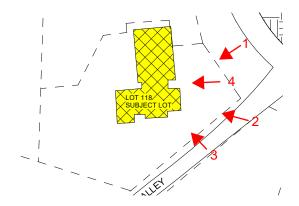
2. DRIVEWAY VIEW FROM THE ALLEY.




3. VIEW FROM THE ALLEY.



4. VIEW FROM THE DRIVEWAY TO THE FRONT OF THE HOUSE.





1. EX. VEGETATION TO REMAIN.



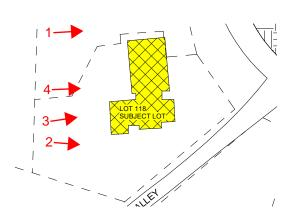
3. EX. REAR YARD VEGETATION & HARDSCAPE TO REMAIN.



2. VIEW FROM THE TOP OF THE HILL LOOKING EAST TO THE PARK



4. REAR YARD AND REAR FACADE




CALDWELL RESIDENCE SITE PHOTOS



1. EX. SITE WALLS & VEGETATION TO REMAIN.



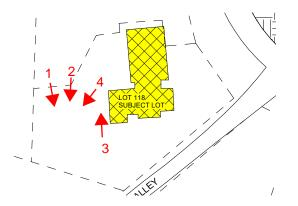
2. EX. STAIRS, SITE WALLS, & VEGETATION TO REMAIN.



3. EX. STAIRS BEHIND THE HOUSE TO REMAIN.




4. EX. STAIRS TO REMAIN.



CALDWELL RESIDENCE



1. LOOKING NORTH TO THE HOUSE



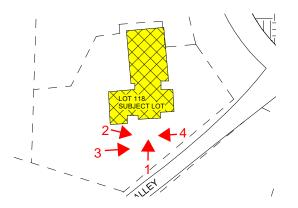
3. PATIO ABOVE GARAGE TO BECOME AN AVIARY.

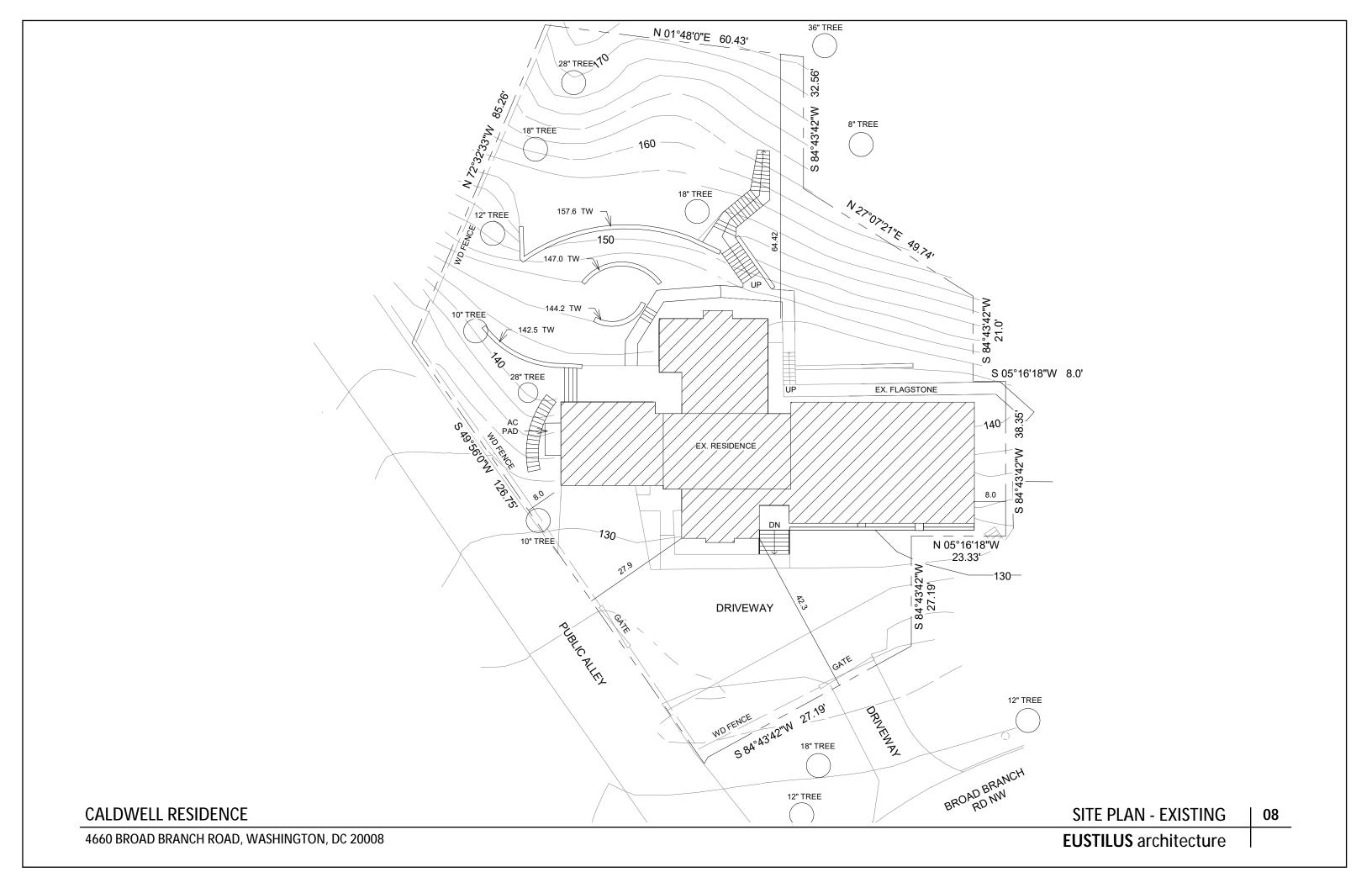


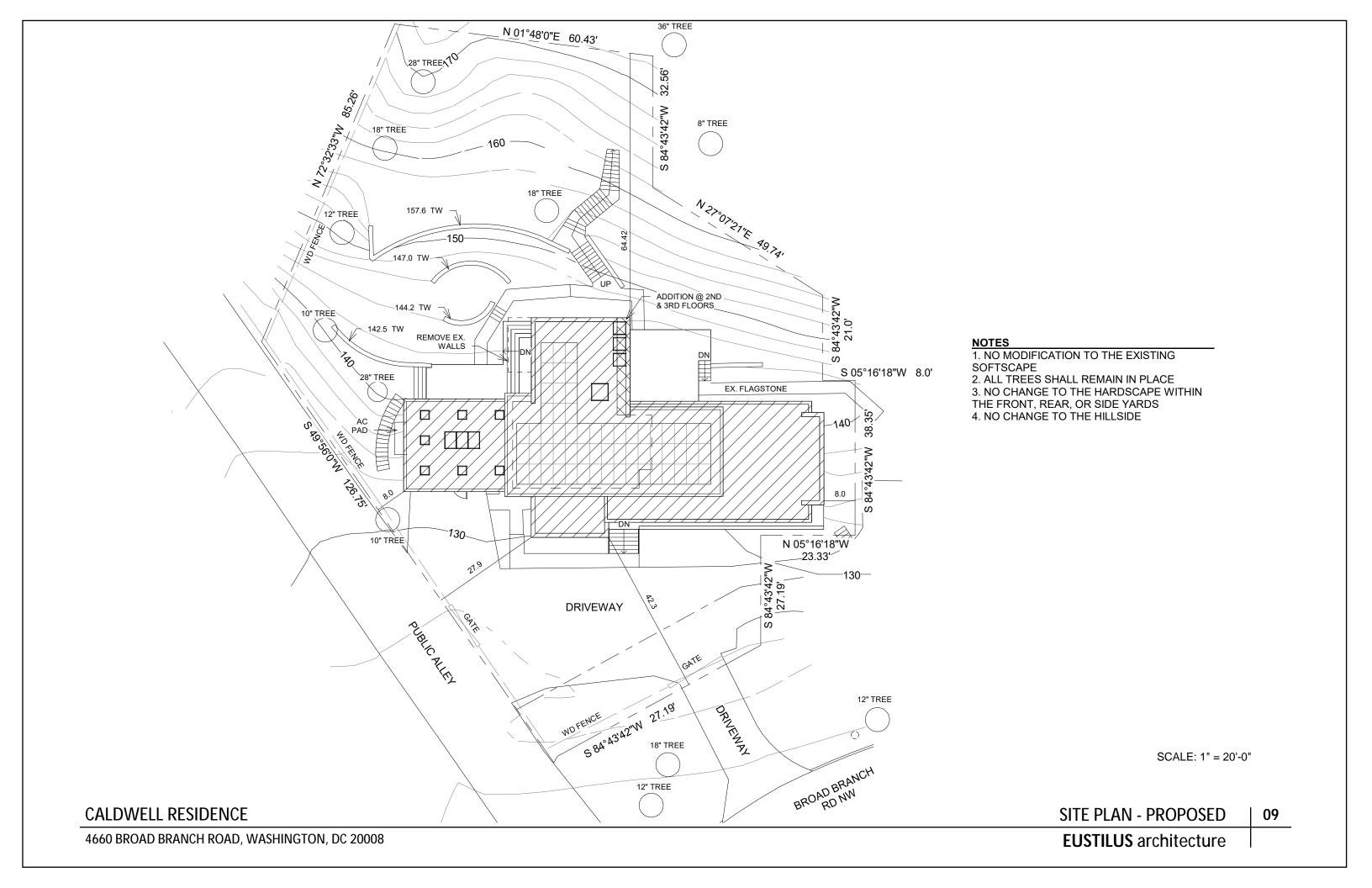
2. PATIO ABOVE GARAGE

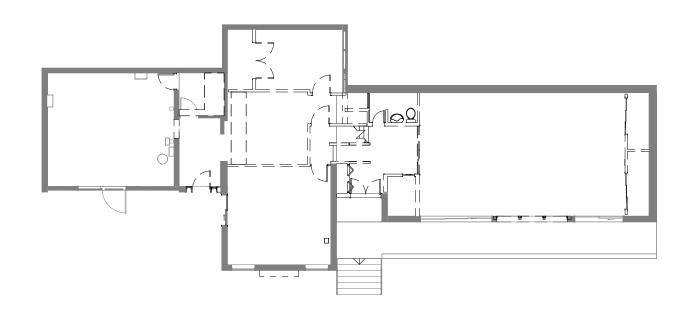


4. PATIO ABOVE GARAGE TO BECOME AN AVIARY.

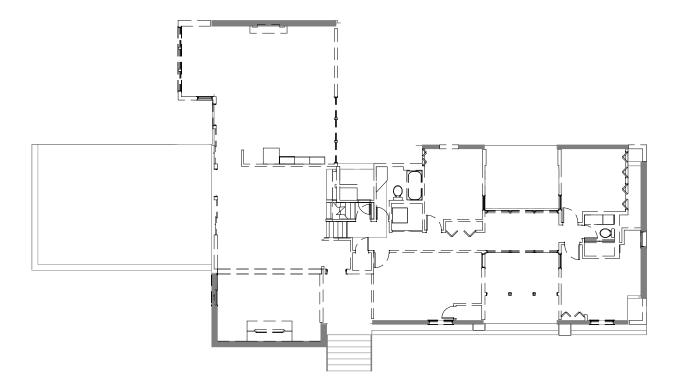




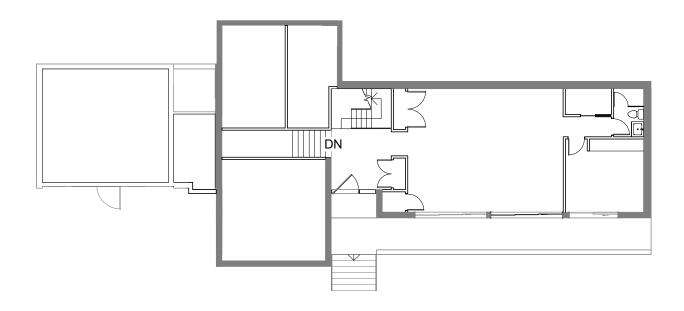




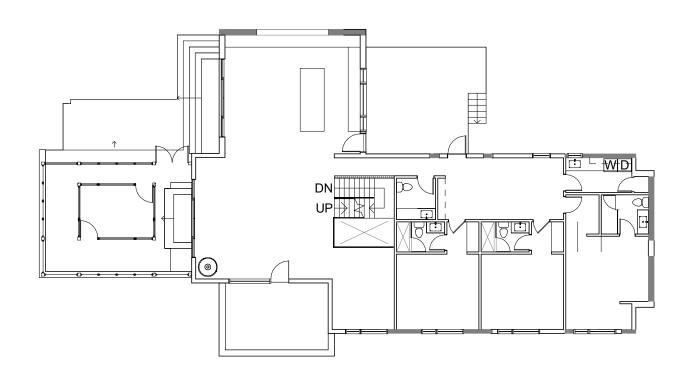
EXISTING - 1ST FLOOR



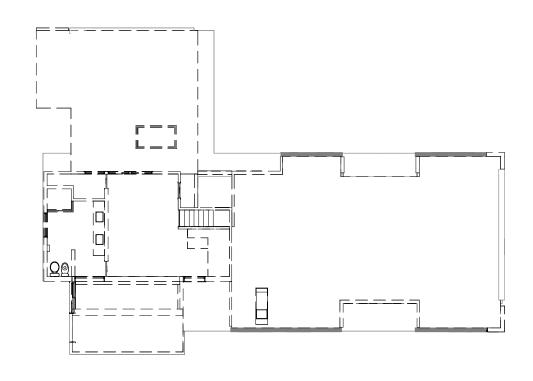
EXISTING - 2ND FLOOR

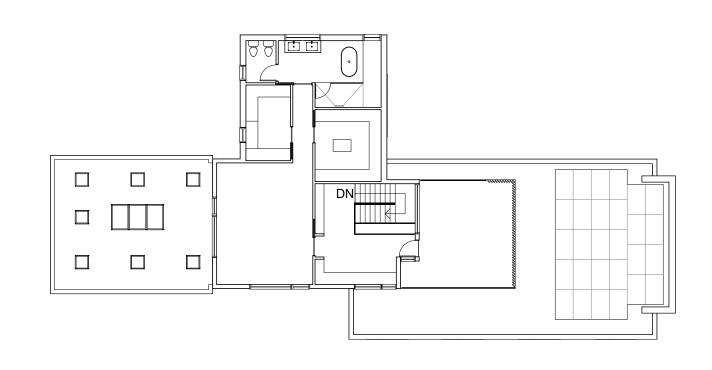


PROPOSED - 1ST FLOOR



PROPOSED - 2ND FLOOR





EXISTING - 3RD FLOOR

PROPOSED - 3RD FLOOR

CALDWELL RESIDENCE PLAN COMPARISON

11





EXISTING - SOUTH ELEVATION



EXISTING - EAST ELEVATION

PROPOSED - EAST ELEVATION

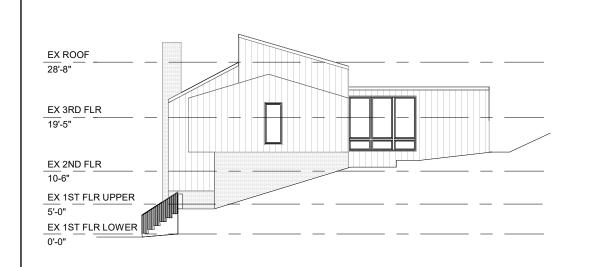
PROPOSED - SOUTH ELEVATION

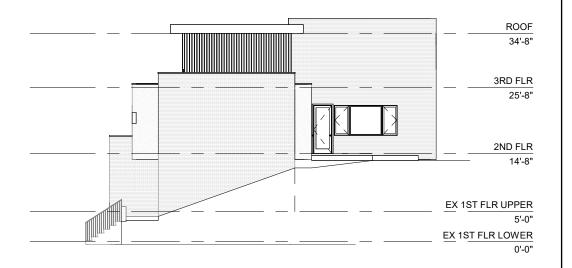
CALDWELL RESIDENCE

ELEVATION COMPARISON

12

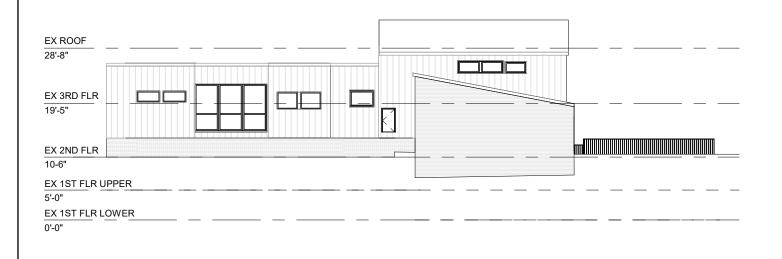
4660 BROAD BRANCH ROAD, WASHINGTON, DC 20008

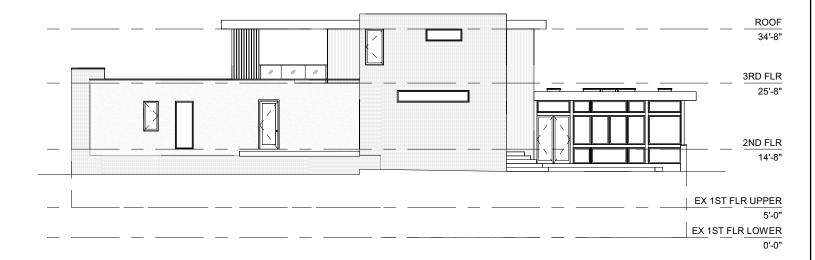




EXISTING - SOUTH ELEVATION

PROPOSED - NORTH ELEVATION





EXISTING - EAST ELEVATION

PROPOSED - WEST ELEVATION

CALDWELL	RESIDENCE
----------	-----------



LEGEND:

BRICK FIBER CEMENT PANELING FIBER DEMENT BOARDS STUCCO BR1: FCP1: FCB1 ST1:

SCALE: 1/8" = 1'-0"



CALDWELL RESIDENCE

EAST ELEVATION

14

4660 BROAD BRANCH ROAD, WASHINGTON, DC 20008



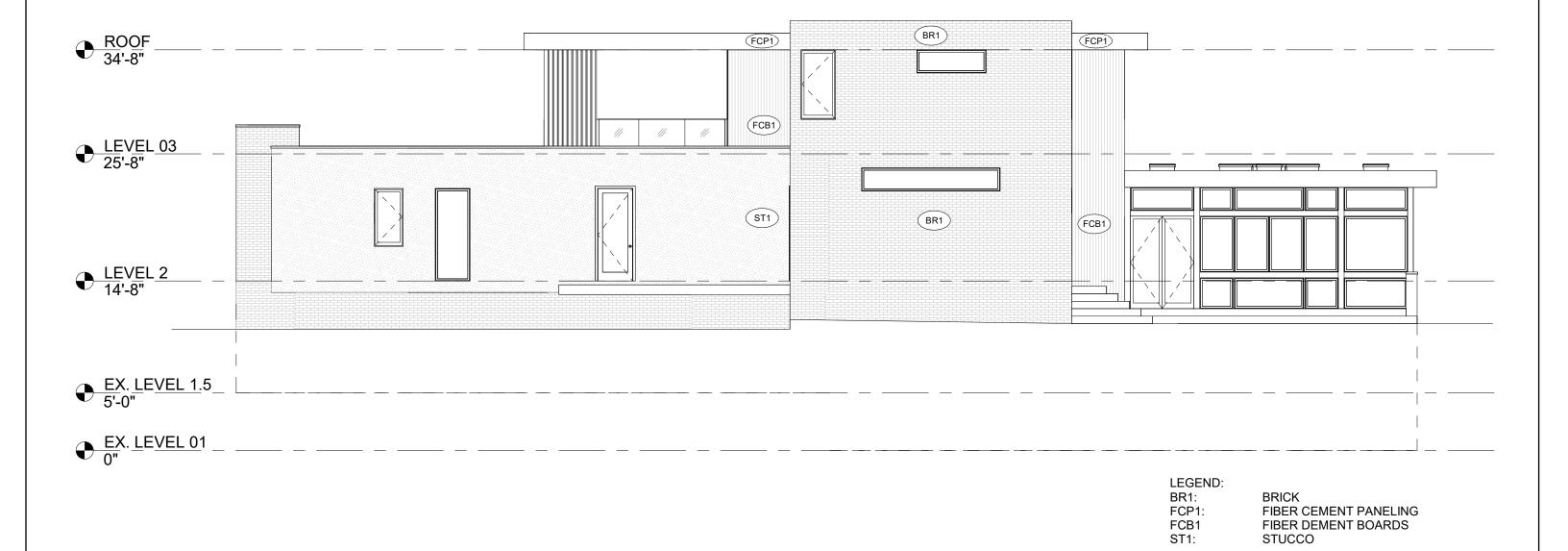
SCALE: 1/8" = 1'-0"

CALDWELL RESIDENCE

SOUTH ELEVATION

15

4660 BROAD BRANCH ROAD, WASHINGTON, DC 20008



SCALE: 1/8" = 1'-0"

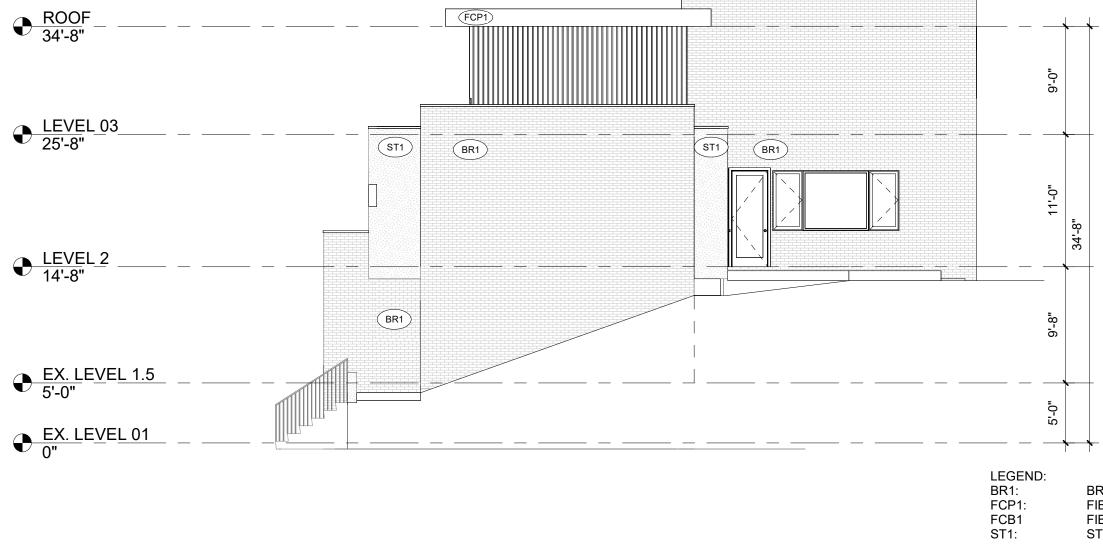


CALDWELL RESIDENCE

WEST ELEVATION

16

4660 BROAD BRANCH ROAD, WASHINGTON, DC 20008



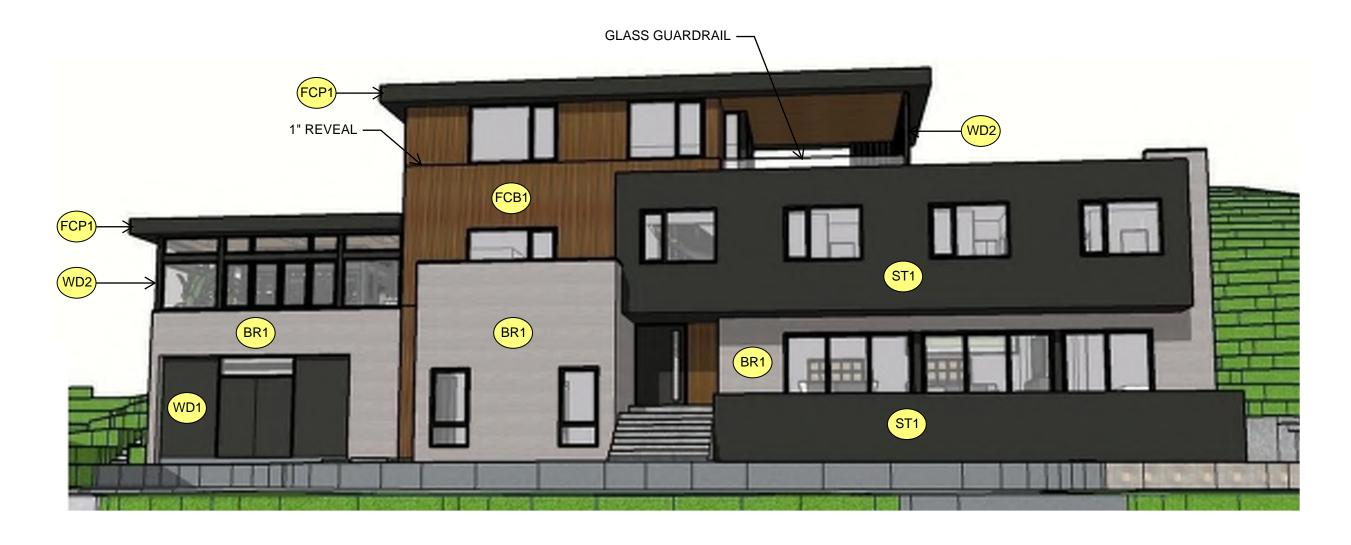
BRICK FIBER CEMENT PANELING FIBER DEMENT BOARDS STUCCO

SCALE: 1/8" = 1'-0"

CALDWELL RESIDENCE

NORTH ELEVATION

17



FCP1: FIBER CEMENT PANELS PAINTED BLACK TO MATCH THE STUCCO

BR1: EXISTING BRICK TO BE PAINTED LIGHT GRAY COLOR



WD1: EX. WOOD PANELING, PAINT TO MATCH STUCCO

FCB1: FIBER CEMENT VERTICAL SIDING



WD2: WOOD P.T. FRAMING MEMBERS, PAINT TO MATCH STUCCO

ST1: BLACK STUCCO SMOOTH SIDING



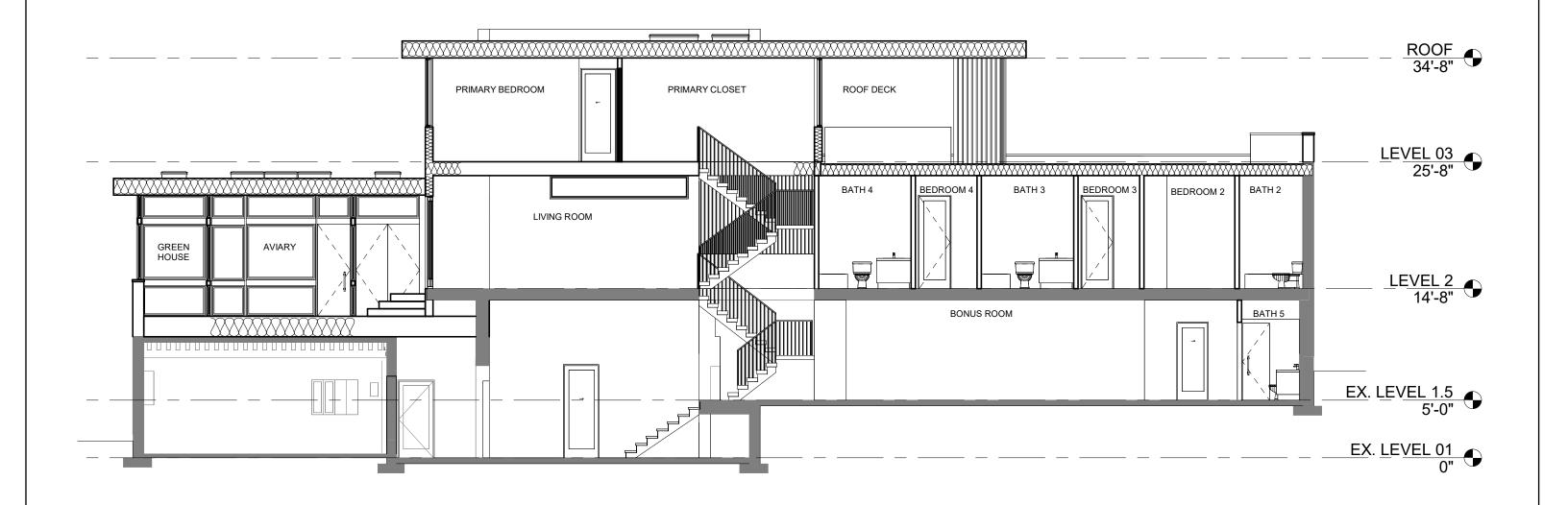


CALDWELL RESIDENCE

PROPOSED FINISH MATERIALS

18

4660 BROAD BRANCH ROAD, WASHINGTON, DC 20008



SCALE: 1/8" = 1'-0"

0' 1 1/2" 3

CALDWELL RESIDENCE

NORTH - SOUTH SECTION

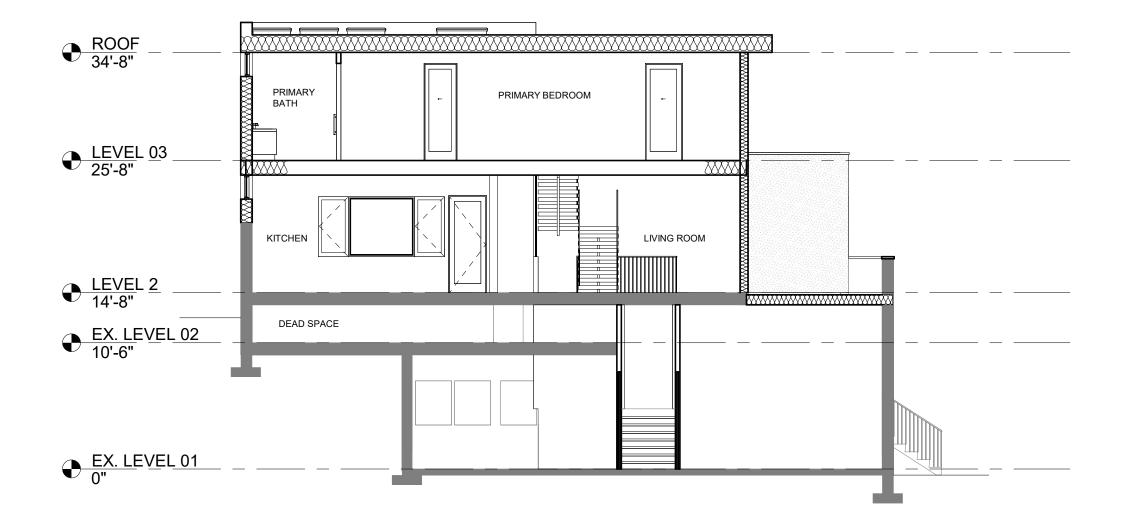
19

4660 BROAD BRANCH ROAD, WASHINGTON, DC 20008

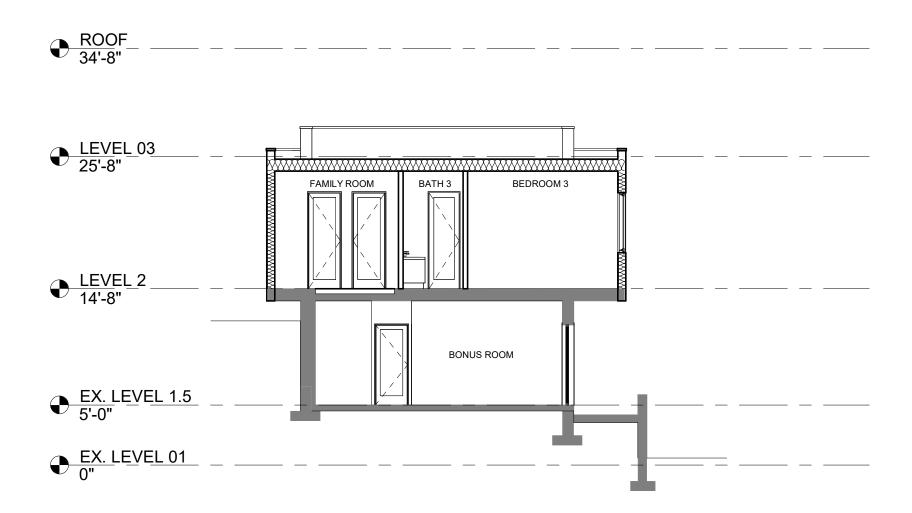


SCALE: 1/8" = 1'-0"

0' 1 1/2" :



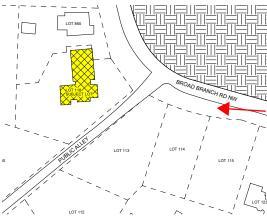
SCALE: 1/8" = 1'-0"



SCALE: 1/8" = 1'-0"

0' 11/2" 3"



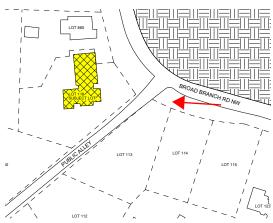


VIEW FROM BROAD BRANCH RD NW

23

4660 BROAD BRANCH ROAD, WASHINGTON, DC 20008



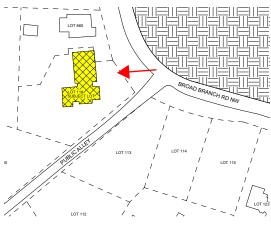


VIEW FROM BROAD BRANCH RD NW

24

4660 BROAD BRANCH ROAD, WASHINGTON, DC 20008



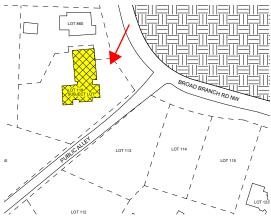


VIEW FROM BROAD BRANCH RD NW

25

4660 BROAD BRANCH ROAD, WASHINGTON, DC 20008



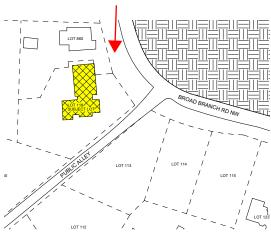


VIEW FROM BROAD BRANCH RD NW

26

4660 BROAD BRANCH ROAD, WASHINGTON, DC 20008



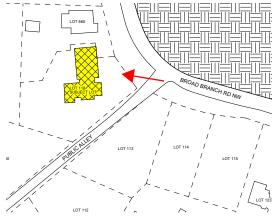


VIEW FROM BROAD BRANCH RD NW

27

4660 BROAD BRANCH ROAD, WASHINGTON, DC 20008




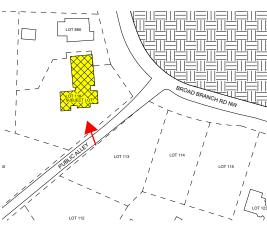


VIEW FROM BROAD BRANCH RD NW

28

4660 BROAD BRANCH ROAD, WASHINGTON, DC 20008



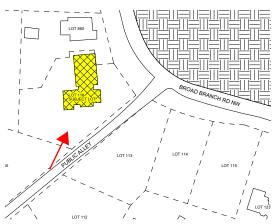


VIEW FROM BROAD BRANCH RD NW

29

4660 BROAD BRANCH ROAD, WASHINGTON, DC 20008



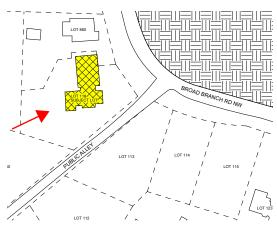


VIEW FROM BROAD BRANCH RD NW

30

4660 BROAD BRANCH ROAD, WASHINGTON, DC 20008

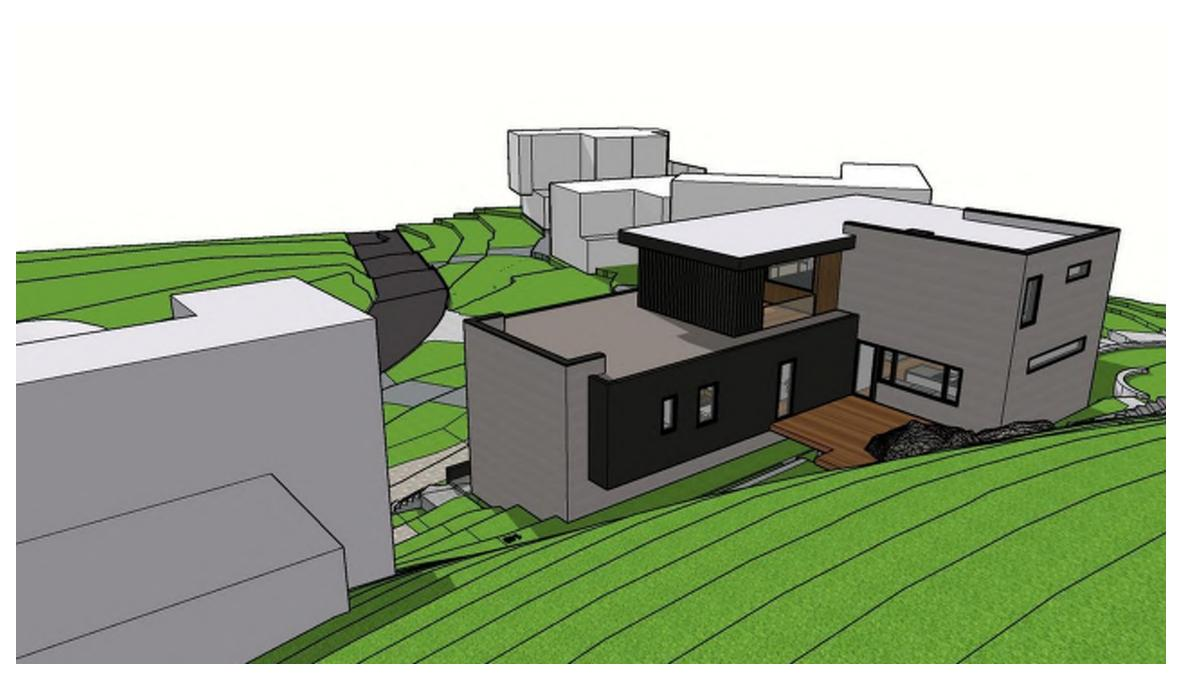


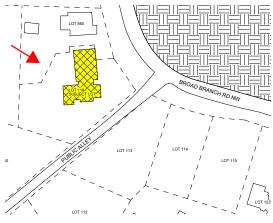


VIEW FROM BROAD BRANCH RD NW

31

4660 BROAD BRANCH ROAD, WASHINGTON, DC 20008





VIEW FROM BROAD BRANCH RD NW

32

4660 BROAD BRANCH ROAD, WASHINGTON, DC 20008

