


3122 M Street NW - Location Map






M Street NW - Context Photo







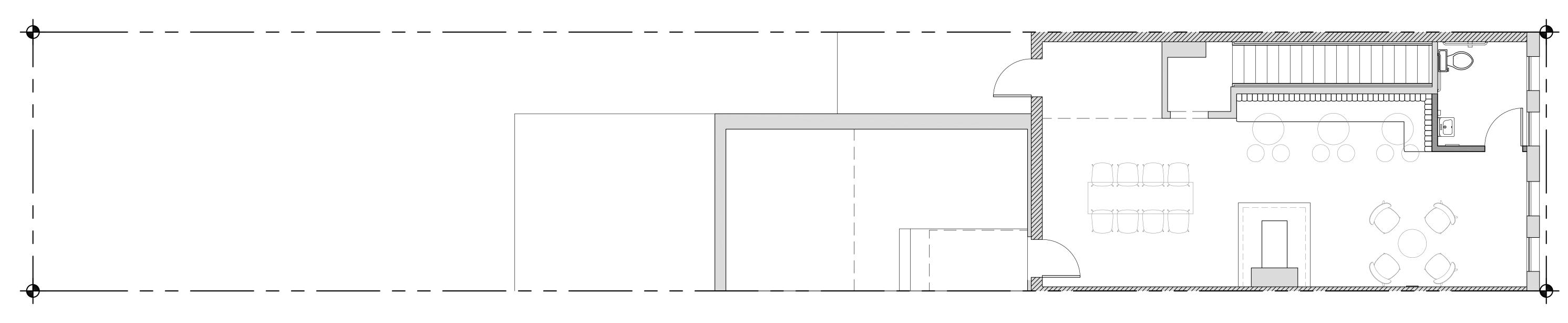






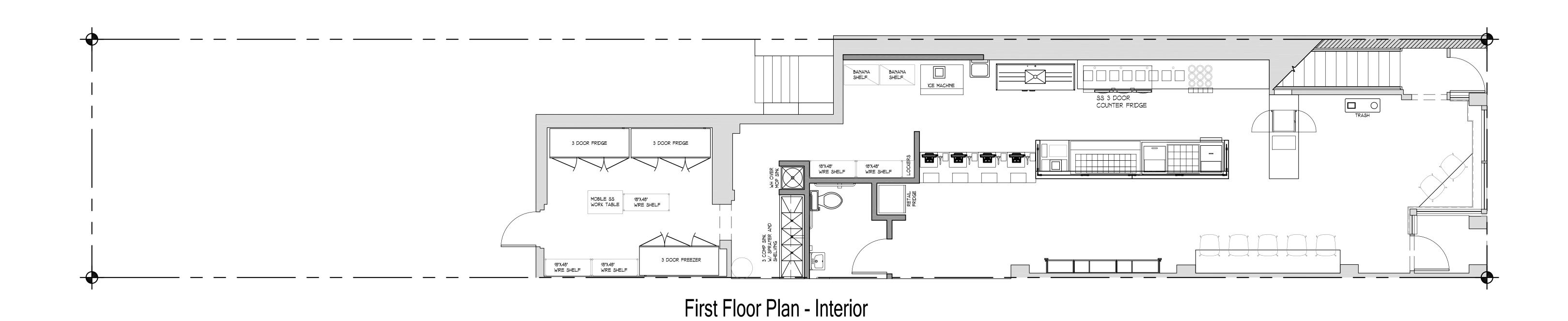
# 3122 M Street NW - Storefront Photos





## Second Floor Plan - Interior

Scale:  $\frac{1}{4}$ " = 1'= 0"

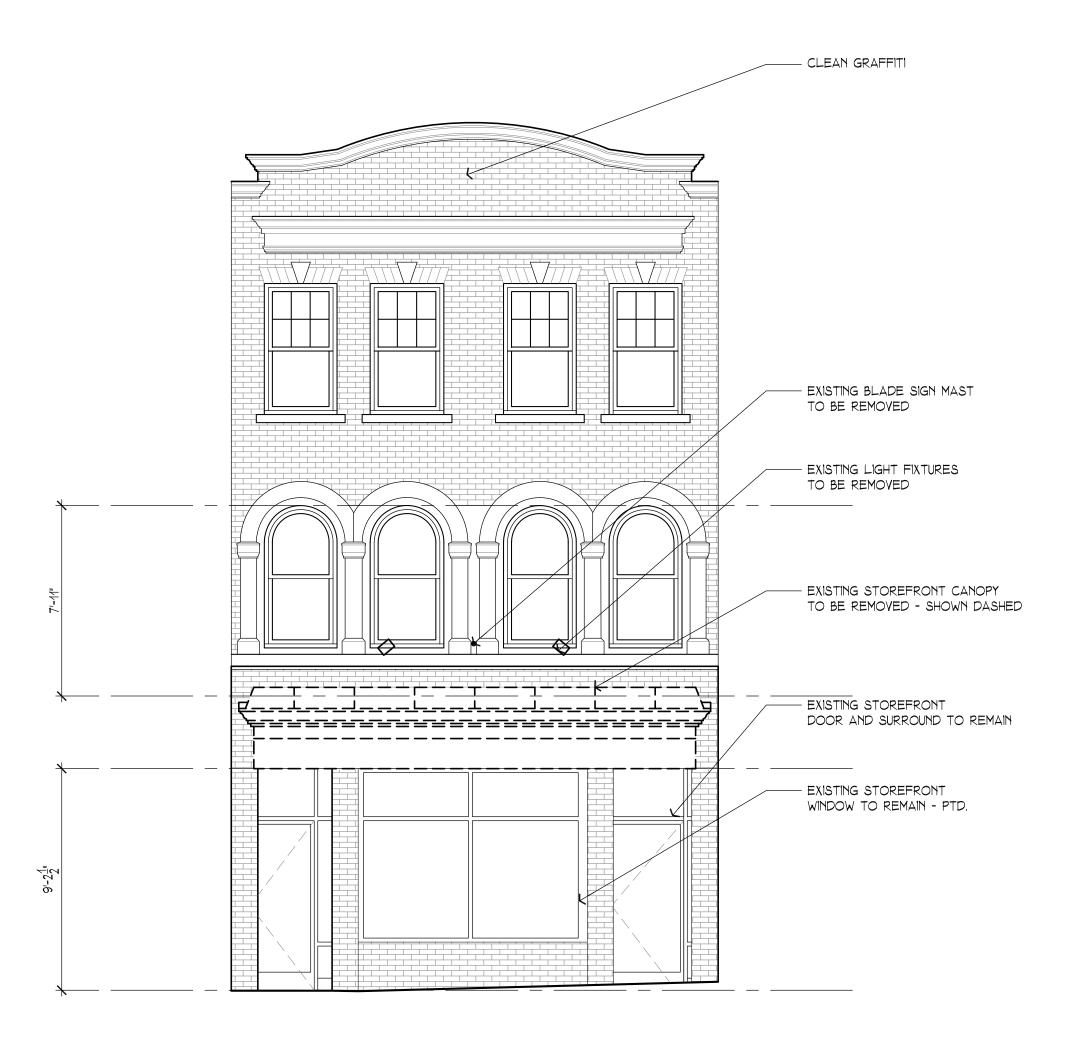


## Interior Construction Plans

Scale:  $\frac{1}{4}$ " = 1'= 0"

Scale:  $\frac{1}{4}$ " = 1'= 0"





# Existing/Demo. Storefront Elevation



# Proposed Storefront Elevations & Plans

Scale:  $\frac{1}{4}$ " = 1'-0"

GORDON

A Professional Corporation

- CLEAN GRAFFITI

EXISTING TO BE REPAIRED
 AND RE-PAINTED

- EXISTING TO BE REPAIRED

- EXISTING STOREFRONT CANOPY

- SMOOTHIE KING SIGN - SEE FINISH

EXISTING STOREFRONT
 DOOR AND SURROUND TO REMAIN

- EXISTING STOREFRONT

- 1-1/2" METAL CLADDING

ON HAT CHANNEL FURRING SYSTEM

WINDOW TO REMAIN - PTD.

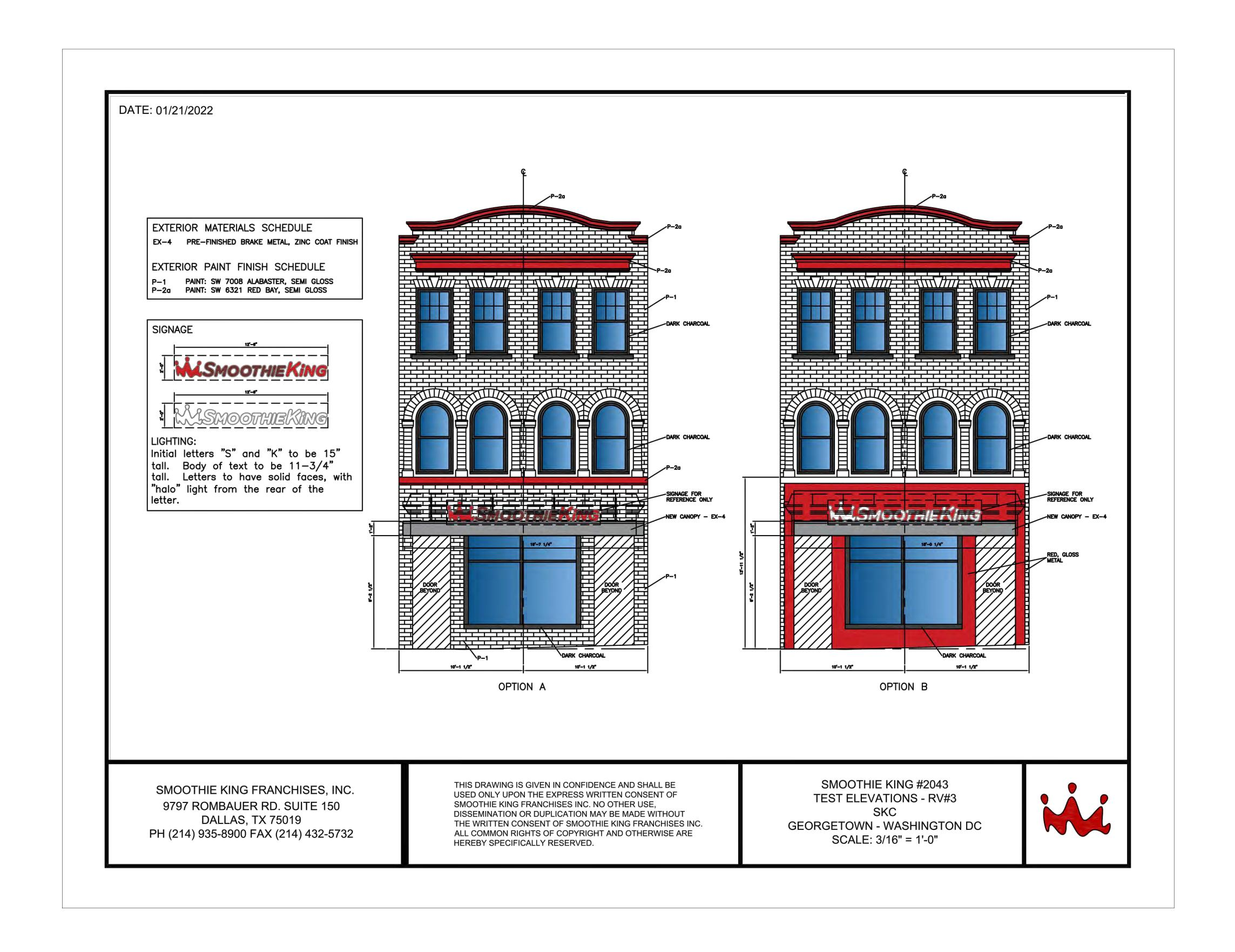
- STONE STOREFRONT BASE

- EXISTING STOREFRONT DOOR AND SURROUND TO REMAIN

TO BE REMOVED - SHOWN DASHED

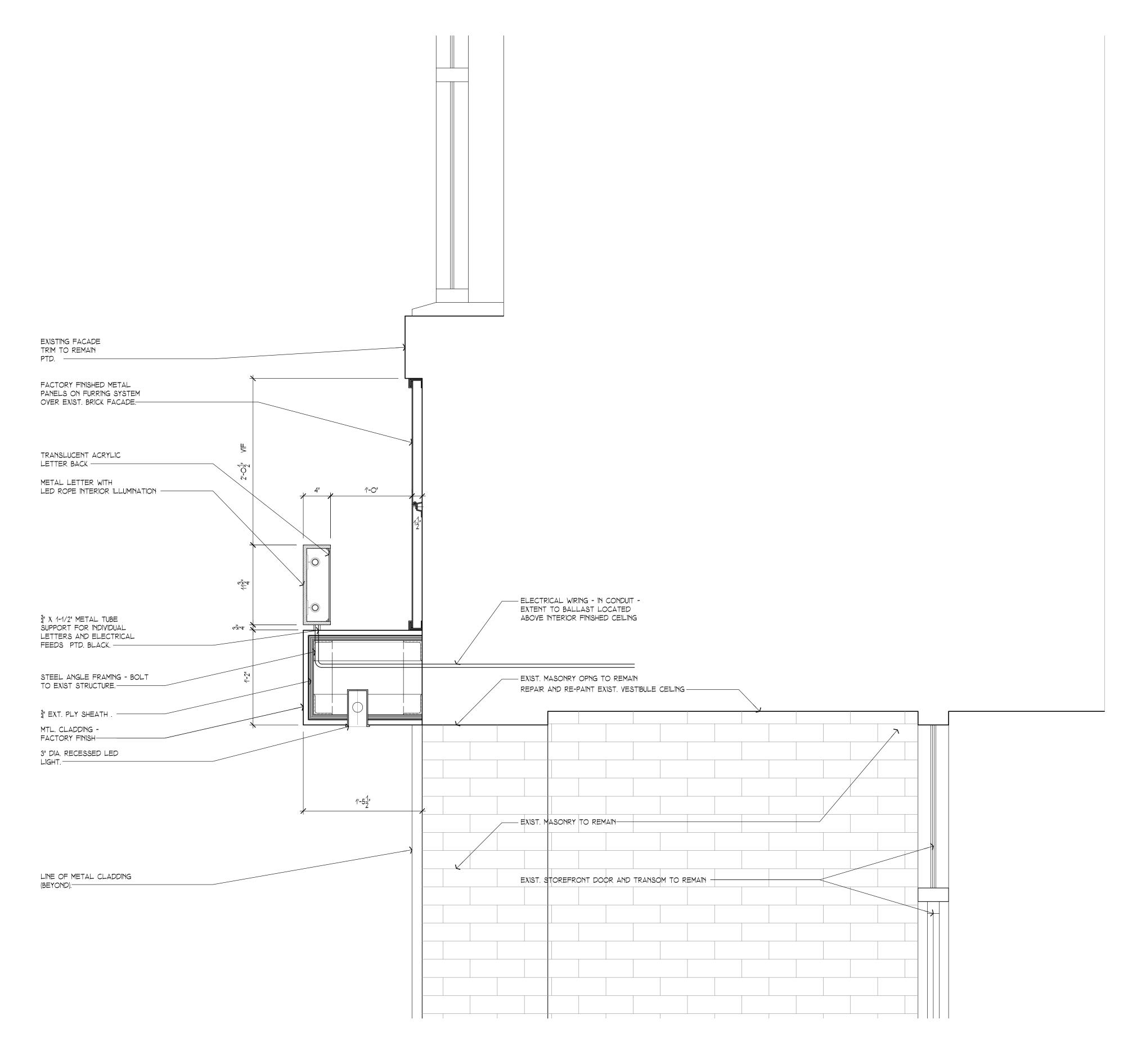
AND RE-PAINTED

SHEET AOO6



# Proposed Storefront Finishes





# Proposed Storefront Sign Section

Scale: 1-1/2" = 1'-0"





## W-SERIES (WIDE) FLEXIBLE LED STRIP LIGHT

Standard Bright (9 LEDs/foot)

**MODEL: AL-SL-W-S** 







### Description

aspectLED's Flexible LED strip lights are a perfect solution for a wide variety of architectural and accent lighting applications including; cove lighting, under-cabinet lighting, back-lighting, pathway lighting and decorative lighting. Our Standard Bright W-Series (wide) flexible LED strip lights are made with wire leads on both ends of each 16.4' reel and can be cut every 4" (12VDC), allowing you to cut pieces to the exact length that you need.









#### Learn more

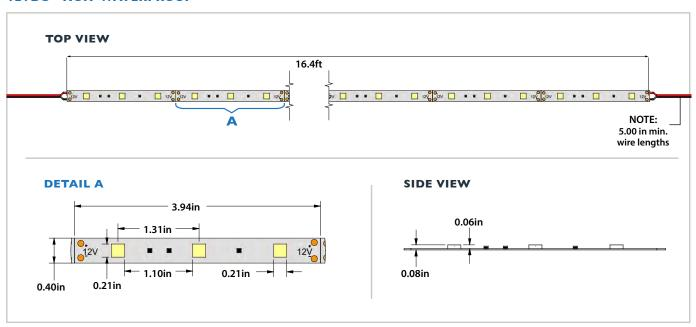


	NON-WATERPROOF	WATER RESISTANT	WATERPROOF
Dimensions	3/8" (10mm) wide 1/16" (2mm) thick 16.4' (5M) long	3/8" (10mm) wide 1/8" (3mm) thick 16.4' (5M) long	1/2" (12.7mm) wide 3/16" (4mm) thick 16.4' (5M) long
Distance Between LEDs	1-1/8" (28.2mm)	1-1/8" (28.2mm)	1-1/8" (28.2mm)
Cut Length	12VDC: 4" (102mm) 24VDC: 6.5" (165mm)	12VDC: 4" (102mm) 24VDC: 6.5" (165mm)	12VDC: 4" (102mm) 24VDC: 6.5" (165mm)
IP Rating	IP20 Indoor Use Dry Location	IP65 Splash Resistant	IP68 Submersible
Adhesive Backing	Yes / 3M Adhesive	Yes / 3M Adhesive	No
<b>Mounting Method</b>	Adhesive Backing	Adhesive Backing	Mounting Straps or Adhesive Caulk
Input Voltage	12VDC or 24VDC	12VDC or 24VDC	12VDC or 24VDC
Beam Angle	120 Degrees	120 Degrees	120 Degrees
Dimmable	Yes	Yes	Yes
Max Power Consumption	2.2 Watts per foot (7.2 Watts per meter)	2.2 Watts per foot (7.2 Watts per meter)	2.2 Watts per foot (7.2 Watts per meter)
Max Luminous Flux	Up to 192 Lumens per foot (varies by LED color)	Up to 192 Lumens per foot (varies by LED color)	Up to 192 Lumens per foot (varies by LED color)
LED Color	Warm White, Neutral White, DayWhite, Red, Green, Blue, Yellow	Warm White, Neutral White, DayWhite, Red, Green, Blue, Yellow	Warm White, Neutral White, DayWhite, Red, Green, Blue, Yellow
Color Temperature	Warm White = 3000K Neutral White = 4000K DayWhite = 6000K	Warm White = 3800K Neutral White = 4900K DayWhite = 7000K	Warm White = 3800K Neutral White = 4900K DayWhite = 7000K
LED Type	SMD 5050 LED Chips	SMD 5050 LED Chips	SMD 5050 LED Chips
LED Quantity	9 LEDs per foot (150 per reel)	9 LEDs per foot (150 per reel)	9 LEDs per foot (150 per reel)
Max Run	16.4 feet @ 12VDC 32 feet @ 24VDC	16.4 feet @ 12VDC 32 feet @ 24VDC	16.4 feet @ 12VDC 32 feet @ 24VDC
Weight	0.4 lbs per reel	0.6 lbs per reel	1.0 lbs per reel
Estimated Lifespan	50,000 hours	50,000 hours	50,000 hours
Warranty	1 Year	1 Year	1 Year
Suitable Uses	Dry Location Only	Dry or Damp Locations	Dry, Damp or Wet Locations
Standards/Certifications	UL Listed, RoHS	UL Listed, RoHS	UL Listed, RoHS

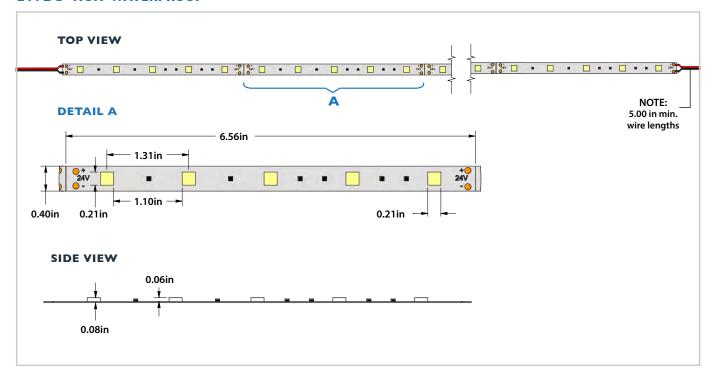


### Strip Light Dimensions

#### **12VDC - NON-WATERPROOF**

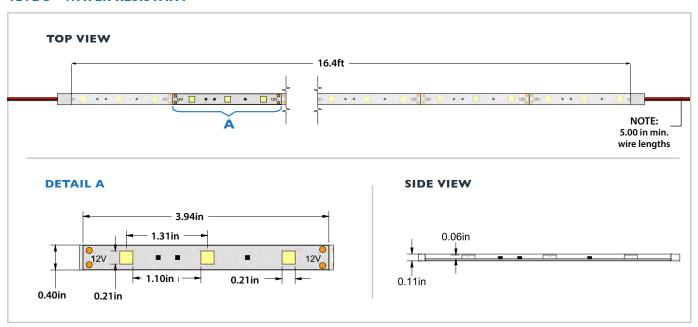


#### **24VDC- NON-WATERPROOF**

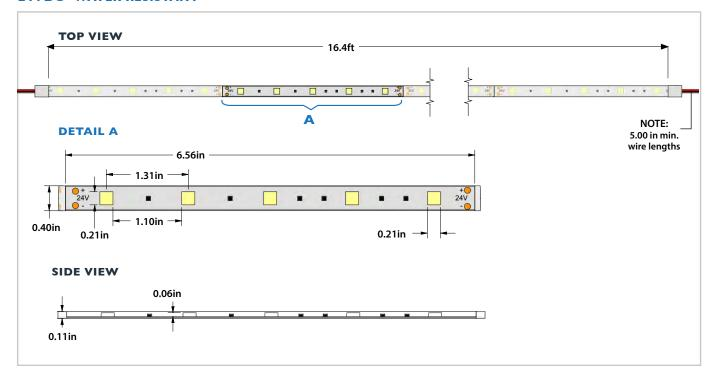


### Strip Light Dimensions

#### **12VDC - WATER RESISTANT**

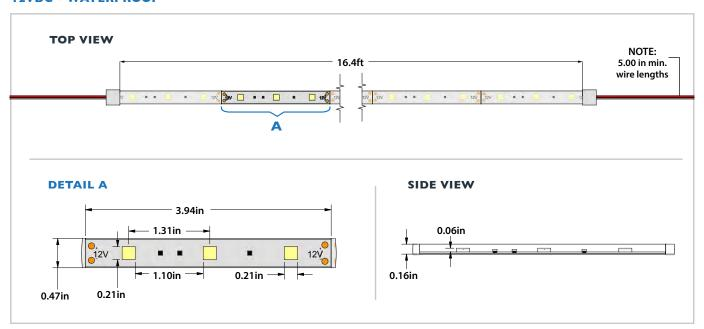


#### **24VDC- WATER RESISTANT**

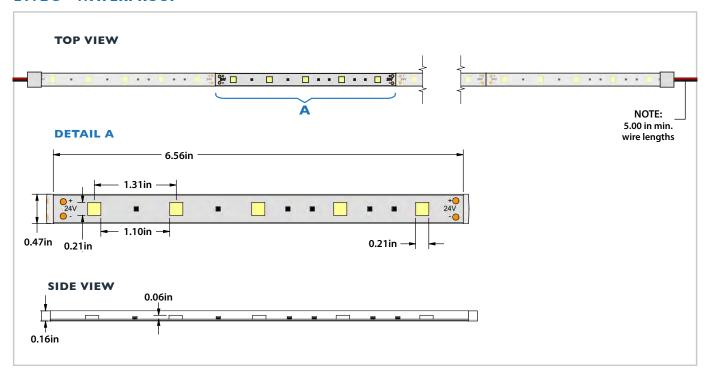


### Strip Light Dimensions

#### **12VDC - WATERPROOF**



#### **24VDC - WATERPROOF**





#### Accessories

**30 Watt LED Power Supply** 

SKU: AL-PS-W-30

**60 Watt LED Power Supply** 

SKU: AL-PS-W-60

**100 Watt LED Power Supply** 

SKU: AL-PS-W-100

200 Watt LED Power Supply

SKU: AL-PS-W-200







20W Dimmable Power Supply-24VDC

SKU:AL-PS-W-D-20-24V



45W Dimmable LED Power Supply

SKU:AL-PS-W-D-45-24V



80W Dimmable LED Power Supply

SKU:AL-PS-W-D-80-24V

**5** 

MLV Dimmable Power Supply - 200 Watt

SKU:AL-PS-W-200-MLV-12V



**12** - 12VDC

**24** - 24VDC

#### SKU Builder

**AL-SL** 

MODEL #: WATERPROOFING: BRIGHTNESS: LED LIGHT COLOR: VOLTAGE:

**WN** - Non-Waterproof **WR** - Water Resistant

**WW**- Waterproof

**S** - Standard Bright

S

**WW** - Warm White

**NW** - Neutral White

**DW** - DayWhite

R - Red

**G** - Green

**B** - Blue

Y - Yellow/Amber







**Quantity:** 

#### **Project Name:**

#### **FIXTURE SPECIFICATIONS**

#### **INTENDED USE**

This energy-efficient LED product may be used for a variety of residential and commercial spaces. Our recessed, trimless downlighting features a 30° beam angle. The architectural-grade, damp locationapproved light includes a range of color temperatures, making the three-inch product perfect for a variety of projects.

#### **PRODUCT FAMILY**

14143-R | 3-Inch Trimless Round **14143-S** | 3-Inch Trimless Square

#### **ADDITIONAL FEATURES**

**Construction:** Type IC-rated, no housing required. Die-cast aluminum with white powder-coat finish. Junction box included with products.

Beam Angle: 30°

**CRI:** 90

Dimming: Dimmable down to 10% with a standard

TRIAC driver

**Operating Temperature:** 104° maximum

Voltage: 120VAC

**Lumens:** 700 lm - Up to 70 lumens per watt

Wattage: 10W

Life-span: 50,000 hours

Listing: ETL, JA8/Title 24, Energy Star, Rohs, Damp-

location suitable

**Warranty:** 5 years carefree for parts and components

(labor not included).



**Trimless Round** 



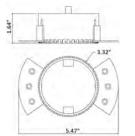
Type:

**Trimless Square** 

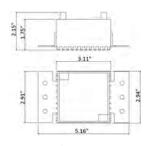


Matte Gold





**Trimless Round** 



**Trimless Square** 



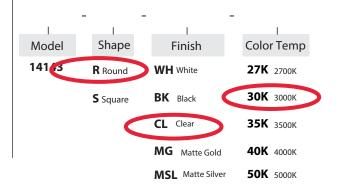








### ORDERING INFORMATION Example: (14143-R-WH-30K)





**LED Engine** 



**Junction Box** included with fixtures



